

233 S. Wacker Drive, Suite 800 Chicago, IL 60606

www.cmap.illinois.gov

Fiscal Year 2010 Comprehensive Budget

CMAP Board Members

Executive Committee

Gerald Bennett, chair
Joe Deal, vice chair
Elliott Hartstein, vice chair
Al Larson, at-large member
Rae Rupp Srch, at-large member
Nigel Telman, at-large member

City of Chicago Appointments

Frank Beal, executive director, Chicago Metropolis 2020 Joe Deal, director of external affairs, Office of the Mayor, City of Chicago Raul Raymundo, chief executive officer, Resurrection Project Andre Rice, president, Muller and Monroe Asset Management Nigel Telman, partner, Sidley Austin LLP

Cook County Appointments

Alan Bennett, village trustee, Elmwood Park (Cook) Gerald Bennett, mayor, Palos Hills (Southwest Cook) Richard Reinbold, president, Village of Richton Park (South Cook) Russell Hartigan, supervisor, Lyons Township (West Central Cook) Al Larson, mayor, Schaumburg (Northwest Cook)

Collar County Appointments

Roger Claar, mayor, Bolingbrook (Will) Elliott Hartstein, mayor, Buffalo Grove (Lake) Marilyn Michelini, mayor, Montgomery (Kane/Kendall) Rae Rupp Srch, former mayor, Villa Park (DuPage) Dan Shea, McHenry County board member (McHenry)

Non-voting Members

Ian Doughty, manager, Deloitte Consulting LLP (Governor's appointee) Stephen Schlickman, executive director, Regional Transportation Authority (MPO Policy Committee)

Table of Contents

Section 1: Overview	1
About CMAP	1
Staff	3
Budget Overview	4
Section 2: Budget Components	6
Revenue	7
Budget and Work Program	11
Long Range Planning: GO TO 2040, Visualization and Public Participation	13
Transportation Improvement Program (TIP)	20
Congestion Management Process	23
Technical Assistance	26
Policy Development and Strategic Initiative	34
Data Development And Analysis	39
Information Technology Management	43
Watershed Planning	
Indirect Cost Budget	
APPENDIX: Category and Line Item Definitions	57

Section 1: Overview

Introduction

This document is the Chicago Metropolitan Agency for Planning (CMAP) comprehensive staff activity document for FY 2010. The program budget reflects the agency's activities and outcomes for FY 2010. It is a detail of the projects, staff, products and key dates and anticipated contracts.

About CMAP

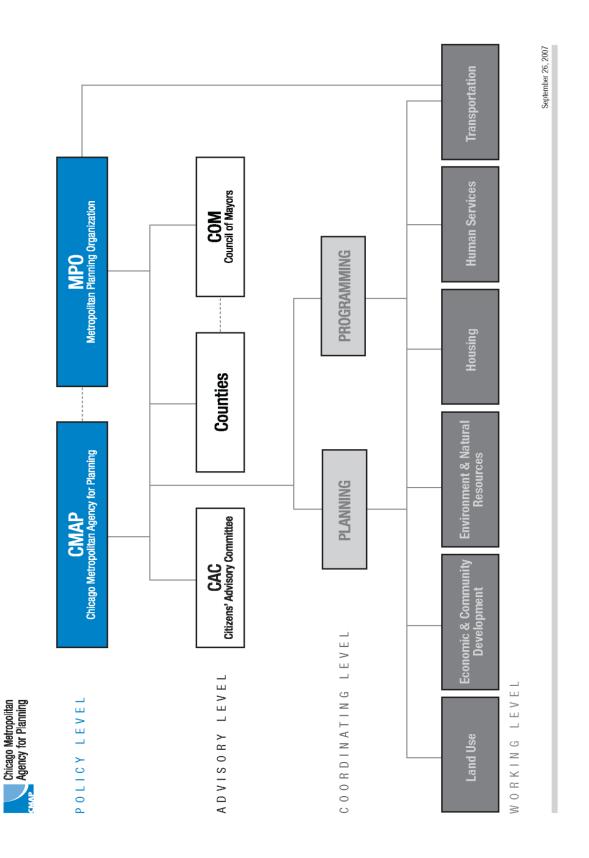
Formed in 2005, CMAP integrates planning for land use and transportation in the seven counties of northeastern Illinois. The new organization combined the region's two previously separate transportation and land-use planning organizations -- Chicago Area Transportation Study (CATS) and the Northeastern Illinois Planning Commission (NIPC) -- into a single agency. On September 1, 2006, the CMAP Board issued a strategic report on the agency's vision, governance, and funding. Metropolitan Chicago will have an additional 2.8 million residents and 1.8 million jobs by 2040, and CMAP is leading the *GO TO 2040* planning campaign (the region's first truly comprehensive plan for land use and transportation) to develop and implement strategies for addressing this growth's serious implications on quality of life -- including transportation, housing, economic development, open space, the environment, and natural resources.

CMAP operates under authorizing legislation known as Public Act 095-0677. The CMAP Board's membership reflects the regional consensus that led to creation of CMAP, featuring balanced representation from across the counties of Cook, DuPage, Kane, Kendall, Lake, McHenry, and Will. (The CMAP planning area also includes Aux Sable Township in Grundy County). The board is chaired by Gerald Bennett, mayor of Palos Hills.

The agency committee structure is comprised of policy, advisory, coordinating, and working levels that play integral roles in these planning processes.



Page 1 of 70





Page 2 of 70

Staff

The executive director for CMAP is Randall Blankenhorn. The FY 2010 budget reflects staffing that is reduced from 97.5 to 93.5 full-time positions. In addition, internships are provided in various areas of the organization. The intern programs are coordinated with the University of Illinois, University of Chicago, Northern Illinois University and Northwestern University. CMAP administers the Phillip D. Peters Fellowship program to provide high quality work and learning experiences in regional planning for the Chicago metropolitan area to well qualified graduate students in urban and regional planning and related fields.

A comprehensive classification structure has been developed for CMAP staff based on levels of responsibilities. Compensation for this structure is based on comparable market data and the Chicago-Gary-Kenosha Consumer Price Indexes (CPI). Employees are evaluated on an annual basis and may be eligible for a merit increase.

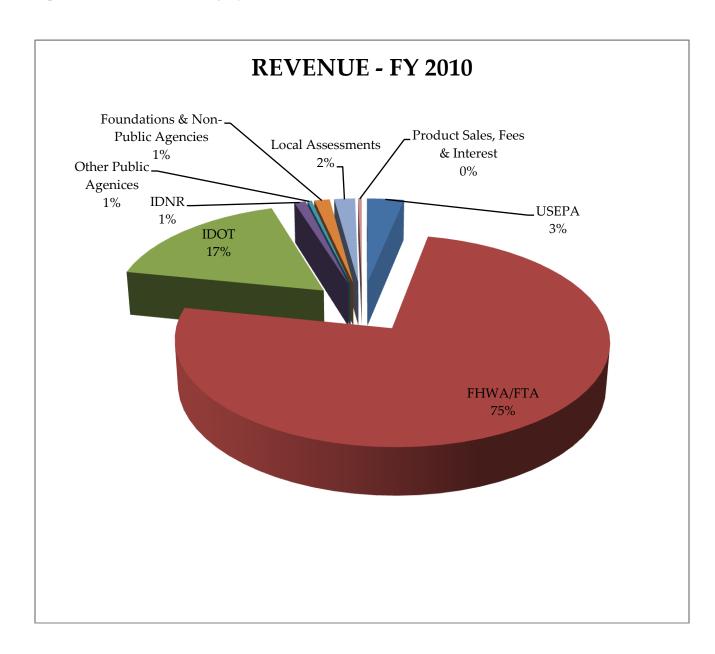
A competitive benefits package is provided to the employees. The package includes a retirement program, Social Security, Medicare and health, dental and life insurances. Former state employees were offered the option to continue participation in the State Employees' Retirement System (SERS); all other eligible employees participate in the Illinois Municipal Retirement Fund (IMRF). In FY 2009 the benefits package was 31.36% of salary; in FY 2010 the amount increased to 40.54% of salary. The primary factor for this difference is the increase required for SERS and IMRF, which suffered significant investment losses in 2008. The SERS rate changes from 21.05% to 28.377% and IMRF changes from 12.96% to 20.37%.

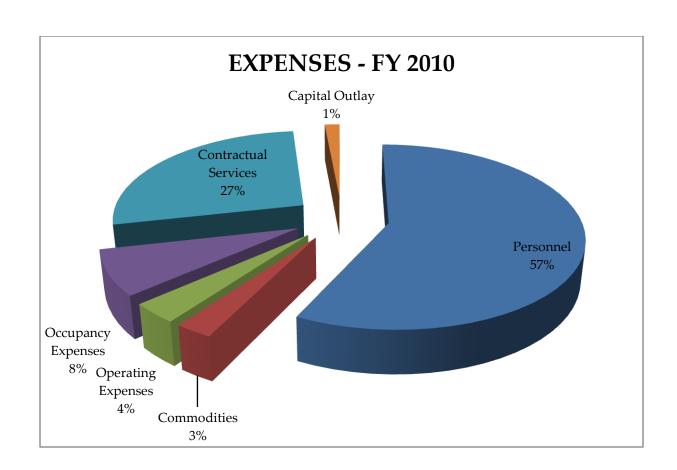
Budget Overview

CMAP receives most of its funding from Federal and State grants. The following table summarizes the budgets for Actual FY 2008 (audited), Budgeted FY 2009 (adopted by Board in June 2008) and Adopted FY 2010 (adopted by Board in July 2009).

	Actual	Budgeted	Adopted
	FY 2008	FY 2009	FY 2010
Revenues			
Federal	10,486,896	12,123,742	12,951,015
State	4,036,420	4,047,389	2,974,177
Other Public Agencies	40,049	93,159	62,304
Foundations and Non-Public Agencies	200,000	742,227	225,000
Local Contributions	50,000	200,000	300,000
Product Sales, Fees & Interest	178,886	126,000	52,000
Total Revenues	14,992,251	17,332,517	16,564,495
Expenditures			
Personnel	7,816,028	9,088,986	9,304,981
Commodities	582,254	795,375	438,625
Operating Expenses	612,022	600,650	564,700
Occupancy Expenses	1,158,317	1,222,200	1,287,000
Contractual Services	2,392,562	4,219,521	4,392,393
Capital Outlay	613,300	867,000	240,000
Non-Operating Expenses	0	250,000	100,000
Total Expenditures	13,174,483	17,043,732	16,327,699
Non-Operations Revenue			
Pass Through Grants	1,554,462	2,565,776	3,274,221
In-Kind Service	760,314	1,453,058	1,824,040

The following charts reflect the FY 2010 percentage of revenue from each source and expenditures from each category.





Section 2: Budget Components

Revenue

The primary funding for CMAP is from the Unified Work Program (UWP) for transportation planning for northeastern Illinois programs with metropolitan planning funds from the Federal Transit Administration (FTA), the Federal Highway Administration (FHWA) and state and local sources. The revenues identified for the FY 2010 UWP (Unified Work Program) funds were approved by the UWP Committee, Transportation Committee, Policy Committee and CMAP Board. Public Act 095-0677 provides funding for regional comprehensive planning across the state, of which \$3.5 million is allocated to CMAP. The state comprehensive planning allocation is designated as the matching funds for the federal transportation dollars, as well as supporting other planning activities. These funds were not included in the approved State budget. As an alternative, Illinois Department of Transportation (IDOT) has allocated funds only for the required federal fund match.

The following table reflects the revenue expected to be received in the fiscal years. Some of the revenue is received prior to expenditure; such as, the foundations normally transfer funds at the time of the award even though the expenditures could be in future fiscal years. Other expenditures are on a reimbursable program; such as the federal revenue is not received until the expenditure has been made.

The non-operations revenue is for those funds that are passed through to other organizations (primarily federal funds) and the in-kind match provided by those organizations. Examples would be the UWP Council of Mayors program and the IEPA watershed projects.

	Actual	Budgeted	Adopted
	FY 2008	FY 2009	FY 2010
FEDERAL			
U.S. Department of Agriculture			
IL Conservation Foundation Green Infrastructure	16,149	0	0
<u>U.S. Department of Interior</u>			
IL Conservation Foundation Sustainability Team	27,802	0	0
U.S. Environmental Protection Agency			
IEPA Watershed Planning Guide	32,824	0	0
IEPA Watershed Basin Plan Upgrades	175,055	0	0
IEPA Kishwaukee River	82,474	46,232	0



Page 7 of 70 FY10 Budget

	Actual	Budgeted	Adopted
	FY 2008	FY 2009	FY 2010
IEPA Sec. 319 Shoreline Restoration	103,977	0	0
IEPA Sec. 319 Fox River Ecosystem Partnership	236,926	0	0
IEPA Sec 319 Fox/Des Plaines River, Phase III	274,809	66,174	53,176
IEPA Sec 319 Fox/Des Plaines River, Phase IV	0	46,211	56,376
IEPA Sec 319 DesPlaines Ecosystem Partnership	216,429	0	0
IEPA, ARRA, Watershed Planning	0	0	183,242
USEPA Lake Michigan Watershed	4,655	1,634	92,061
IEPA VLMP	0	0	75,073
IEPA Water Quality Amendments	137,600	83,000	76,634
Total, US EPA	1,264,749	243,251	536,563
<u>U.S. Department of Transportation</u>			
UWP - Operating	8,198,786	9,225,167	9,909,638
UWP - Contracts	979,410	2,560,000	2,265,734
FTA Midewin Project		95,324	239,080
Total, US DOT	9,178,196	11,880,491	12,414,452
Total, Federal	10,486,896	12,123,742	12,951,015
STATE			
<u>Illinois Department of Transportation</u>			
Comprehensive Regional Planning Funds	3,500,000	3,500,000	0
IDOT	0	0	2,800,000
Local Data Collection	20,213	45,604	9,177
Total, IDOT	3,520,213	3,545,604	2,809,177
Illinois Environmental Protection Agency			
IEPA Volunteer Lake Monitoring Program	50,608	70,383	0
Total, IEPA	50,608	70,383	0
Illinois Conservation Foundation			
BMP Demonstration	3,253	0	0
Total, ICF/US Forest Services	3,253	0	0
Illinois Department of Natural Resources			
IDNR Water Supply	450,000	390,000	165,000
IDNR Greenways Plan	6,089	0	0
IDNR Lake Biodiversity Pilot	6,257	41,402	0



	Actual	Budgeted	Adopted
	FY 2008	FY 2009	FY 2010
Total, IDNR	462,346	431,402	165,000
T. 10:	1.00 (120		
Total, State	4,036,420	4,047,389	2,974,177
OTHER PUBLIC AGENCIES			
IIT Water Resources	75	16,661	0
Cook County FPD - Maple Lake ICLP, Phase 2	3,789	38,116	62,304
Water Supply Various Governments	0	0	0
Will County Watershed Plan	36,185	38,382	0
Total, Other Public Agencies	40,049	93,159	62,304
FOUNDATIONS AND NON-PUBLIC AGENCIES			
MacArthur Foundation - Full Circle	200,000	176,242	0
Donnelley Foundation	0	0	0
Wood Funds of Chicago	0	0	0
Harris Bank	0	0	0
Chicago Community Trust	0	565,985	225,000
Total Foundations and Non-Public Agencies	200,000	742,227	225,000
LOCAL ASSESSMENTS	50,000	200,000	300,000
PRODUCT SALES, FEES AND INTEREST			
Publications Sales	7,499	8,000	2,000
ArcView Training	9,450	8,000	5,000
Interest Income	20,161	15,000	10,000
Facility Planning Area Fees	89,821	80,000	20,000
Conference and Sponsors	23,551	15,000	5,000
Miscellaneous	28,404	0	10,000
Total, Product Sales, Fees and Interest	178,886	126,000	52,000
TOTAL REVENUES	14,992,251	17,332,517	16,564,495
NON-OPERATIONS REVENUE			
PASS THROUGH			
IDOT Council of Mayors	979,410	1,103,976	1,211,131
County UWP Projects	0	0	260,000



	Actual	Budgeted	Adopted
	FY 2008	FY 2009	FY 2010
USEPA Lake Michigan Watershed	0	90,000	55,000
IEPA Sec. 319 Fox River Ecosystem Partnership	44,100	0	0
IEPA Sec 319 Fox/Des Plaines River, Phase III	204,519	915,500	638,000
IEPA Sec 319 Fox/Des Plaines River, Phase IV	0	354,300	805,590
IEPA Sec. 319 Shoreline Restoration	86,514	0	0
IEPA Watershed Plan Upgrades	106,008	0	0
IEPA, ARRA, Watershed Planning	0	0	300,000
Northwestern Indiana Regional Planning Commission	133,361	0	0
ICF Green Infrastructure	550	0	0
Midewin	0	102,000	4,500
Total, Pass Through	1,554,462	2,565,776	3,274,221
IN-KIND SERVICE			
IDOT Council of Mayors	368,649	412,348	452,300
County UWP Projects	0	0	75,000
IDOT/FHWA	14,437	0	0
Lake Michigan Academy	0	32,250	20,000
IEPA Sec. 319 Fox River Ecosystem Partnership	1,749	0	0
IEPA Sec 319 Fox/Des Plaines River, Phase III	209,198	668,100	462,000
IEPA Sec 319 Fox/Des Plaines River, Phase IV	0	321,000	764,740
IEPA Watershed Plan Upgrades	51,820	0	0
IEPA Sec. 319 Shoreline Restoration	70,784	0	0
IEPA Sec. 429, Kishwaukee River Basin	43,677	0	0
IEPA, ARRA, Watershed Planning	0	0	50,000
IDNR Lake Biodiversity	0	19,360	0
Total, In-Kind Service	760,314	1,453,058	1,824,040



Budget and Work Program

The following table reflects, line item by line item, the budget for FY 2010. With the new financial accounting system, the structure of the categories and line items has been adjusted for FY 2010. The prior years' expenditures have also been reallocated to reflect this new structure. A description of the line items is in the Appendix.

	Actual	Budgeted	Adopted
	FY 2008	FY 2009	FY 2010
PERSONNEL			
Salaries	5,986,002	6,712,792	6,478,199
Retirement & Social Security	1,254,078	1,369,852	1,777,561
Fringe Benefits	575,948	714,742	851,221
Interns		291,600	198,000
Total, Personnel	7,816,028	9,088,986	9,304,981
Authorized Personnel		97.50	93.56
COMMODITIES			
General Supplies		0	500
Publications	39,535	2,000	7,325
Software-Small Value	0	0	5,000
Data Acquisition	497,478	750,000	379,500
Office Supplies	30,588	25,375	30,300
Copy Room Supplies	14,653	18,000	16,000
Total, Commodities	582,254	795,375	438,625
OPERATING EXPENSES			
Workers' Compensation Insurance	24,640	30,000	30,000
Unemployment Compensation	4,205	5,000	15,000
Staff Assoc. Membership	2,759	20,550	10,800
CMAP Assoc. Membership	33,911	25,000	25,250
Postage/Postal Services	41,110	28,700	44,150
Storage	13,246	12,000	8,000
Legal/Bid Notices	13,526	1,500	9,500
Miscellaneous	149,812	74,550	30,700
Meeting Expenses	38,839	50,400	42,200
Recruitment Expenses	3,933	5,000	1,000
General Insurance	21,455	20,000	30,000
Legal Services	45,225	10,000	10,000



	Actual	Budgeted	Adopted
	FY 2008	FY 2009	FY 2010
Printing Services	21,463	106,500	118,000
Bank Service Fees	0	0	2,000
Conference Registrations	21,656	30,900	24,350
Training & Education Reimbursement	54,256	51,000	25,500
Travel Expenses	121,986	129,550	138,250
Total, Operating Expenses	612,022	600,650	564,700
OCCUPANCY EXPENSES			
Office Maintenance	6,490	8,000	20,000
Rent	1,031,653	1,100,000	1,104,000
Telecommunications	74,984	64,200	103,000
Utilities	45,190	50,000	60,000
Total, Occupancy Expenses	1,158,317	1,222,200	1,287,000
CONTRACTUAL SERVICES			
Audit Services	51,999	37,000	40,000
Office Equipment Leases	22,715	16,000	8,000
Software Maintenance/Licenses	368,046	160,000	192,000
Fiscal Mgt. Maintenance/Licenses	11,766	30,000	80,000
Professional Services	1,587	0	113,500
Consulting Services	1,900,748	3,956,521	3,903,893
Office Equipment Maintenance	35,701	20,000	55,000
Total, Contractual Services	2,392,562	4,219,521	4,392,393
CAPITAL OUTLAY			
Equipment - Capital	327,204	827,000	200,000
Software - Capital	286,096	40,000	40,000
Total, Capital Outlay	613,300	867,000	240,000
NON OPED ATING EVPENINGUIDES			
NON-OPERATING EXPENDITURES		250,000	100.000
Fund Balance	0	250,000	100,000
Total, Non-Operating Expenditures	0	250,000	100,000
TOTAL	40 484 400	45.042.522	16 225 622
TOTAL	13,174,483	17,043,732	16,327,699



Following are the program areas for FY 2010. Under each program is the work plan, then the budget detail and contract descriptions. The work plan was developed to reflect the agency's activities and outcomes for FY 2010. It is a detail of the projects, staff, products and key dates and anticipated contracts. The budget has been developed to assure that the work plan activities are supported with staff, operating costs and consultant services.

LONG RANGE PLANNING

This program implements our mission to integrate transportation and land use planning. Projects under this program will develop the methodology, data and information resources, modeling and planning tools and engagement process to create a Regional Comprehensive Plan. Included in this program is the publication of the Regional Water Supply Study final report.

GO TO 2040 DEVELOPMENT, VISUALIZATION AND PUBLIC PARTICIPATION

GO TO 2040 is the comprehensive regional plan that will guide growth for Cook, DuPage, Kane, Kendall, Lake, McHenry, and Will Counties for the rest of this century. In addition to land use and transportation, GO TO 2040 also addresses the full range of quality-of-life issues, including the natural environment, economic development, housing, and human services. The Plan uses scenario modeling to strengthen the functional links between land use and transportation planning. The planning process includes a robust outreach effort to inform and involve CMAP's committees, partners, and the general public.

Program Oversight: Management Staff, Bob Dean

Regional Snapshot Reports

Project Manager: Bob Dean

Team (will lead or contribute to products listed below): Ahmed, Aleman, Alford, Banks, Byrne, Clark, Deuben, Elam, Elberts, Loftus, Murtha, O'Laughlin, Ostrander, Pietrowiak, Talbot, Thompson, Williams-Clark, Weiskind

Description: These reports will study planning issues which will need to be addressed in the Regional Comprehensive Plan. These provide baseline information concerning these planning issues and their relationships to CMAP's areas of focus. The preparation of each snapshot will be managed individually, though consistent results will be achieved. Snapshots currently being prepared are listed below. In addition to these topics, the Chicago Community Trust will be leading and funding snapshots on topics including



Page 13 of 70

education, health, food policy, arts and culture, safety, and human relations, and CMAP staff will be involved in supporting the preparation of these reports.

Products and Key Dates: Approximately quarterly snapshot reports on specific planning issues. Scheduled snapshot releases include reports on business location decisions, residential location decisions, land use inventory, freight, green infrastructure, congestion, wastewater infrastructure, water supply, and support for reports led by CCT.

Strategy Analysis: New Report Preparation, Online Maintenance, and Continued Improvement

Project Manager: Bob Dean

Team: Alford, Banks, Byrne, Elberts, Ferguson, Loftus, Pietrowiak, Schaad, Talbot, Thompson, Williams-Clark, Weiskind, Dryla-Gaca, Stratton, Heringa

Description: Strategy reports are meant to define potential implementation strategies and analyze what would occur if these strategies were implemented. Approximately 50 strategies are currently expected to be analyzed through this process, and draft reports for most of these have been posted. Three major sub-tasks within this overall task are identified:

- maintenance of online reports (responding to reader comments)
- continued improvement (adding local case studies where possible, updating reports based on new information, preparing new or improved maps or charts)
- completion of ongoing reports, or preparation of new reports on subjects not covered in FY 09

Products and Key Dates: Series of white papers on the strategies identified for potential inclusion in the *GO TO 2040* plan, to be maintained and continually improved throughout FY 10.

Scenario Public Engagement

Project Manager: Erin Aleman

Team: Ahmed, Alford, Banks, Byrne, Dean, Deuben, Talbot, Williams-Clark, Allen, Bright, Hardy, Lawson, Morgan, Capriccioso, Torres, Weiskind, Dryla-Gaca, Ostrander, Warner, Garritano

Description: A public engagement campaign will occur during summer 2009 to allow the general public and stakeholder groups to contribute to the evaluation of alternative scenarios. Public engagement methods will include public meetings, an interactive website that will allow comments, a number of kiosks located in high-traffic places across the region, technical meetings with key stakeholder groups, attendance by CMAP staff at events and festivals, and other opportunities as requested.



Products and Key Dates: Summary of public engagement activities and results, including thorough documentation and analysis of input received. Complete by fall 2009.

Preferred Scenario Development

Project Manager: Dean

Team: Ahmed, Alford, Byrne, Elam, Elberts, Loftus, Talbot, Thompson, Williams-Clark, Bozic, D. Clark, Dryla-Gaca, Heither, Stratton, Wies, Maloney, Baden

Description: Based on technical analysis, stakeholder involvement, and the results of the scenario public engagement, a preferred scenario will be developed. This scenario will include specific programs and will estimate the results of these programs on key indicators. A financial plan will also be developed for the preferred scenario.

Products and Key Dates: Endorsement of the preferred scenario will be sought in winter 2009-10.

Indicator Design

Project Manager: Andrew Williams-Clark

Team: Ahmed, Dean, Elam, Elberts, Ferraro, Perpignani, Sanders, Wu, Zhang, Heringa

Description: Indicators will be used to assess the effectiveness of potential strategy recommendations and to track progress toward plan accomplishment in future years. This activity is being undertaken in partnership with the Chicago Community Trust. Collection of data to establish a baseline, which will be used to compare future scenarios against, will continue. The design of the indicators website will also occur in this fiscal year.

Products and Key Dates: Geographic selector complete (August 2009). Data selector complete (September 2009). Prototype housing indicators web site (October 2009). Data acquisition complete (April 2010). Web 2.0 applications complete (Spring 2010). Primary data collection complete (Summer 2010). Prototype of entire website complete (Summer 2010).

Major Capital Projects

Project Manager: Ross Patronsky

Team: Banks, Dean, Elam, Elberts, Rodriguez, Schaad, Weiskind, Bozic, Dryla-Gaca, Heither, Stratton, Wies, Maloney, G. Johnson

Description: Per federal requirements, a fiscally constrained list of major transportation capital projects will be included in the *GO TO 2040* plan. Development of evaluation measures for these projects and also a preliminary list of potential projects under consideration will be completed in summer 2009, around the beginning of the fiscal year. The evaluation of major capital projects will occur in the context of the preferred scenario, described earlier in this work plan.



Products and Key Dates: In the fall of 2009, evaluations of major capital projects will be made public. A fiscally constrained list of major capital projects will be recommended for endorsement in early 2010.

Plan Preparation

Project Manager: Dean

Team: Ahmed, Alford, Banks, Byrne, Deuben, Elam, Elberts, Ferguson, Loftus, Pietrowiak, Talbot, Williams-Clark, Stratton, Wies, Ostrander, Maloney

Description: This step involves preparing an initial draft of the *GO TO 2040* plan. Major activities include developing initial recommendations based on the preferred scenario, developing a financial plan with revenue assumptions, and writing the draft plan.

Products and Key Dates: An initial draft of the plan's recommendations (not the final, formatted plan) is scheduled to be available in spring 2010.

Plan Communication

Project Manager: Dean

Team: Ahmed, Alford, Banks, Byrne, Deuben, Elam, Elberts, Ferguson, Loftus, Ostdick, Pietrowiak, Talbot, Williams-Clark, Allen, Bright, Hardy, Lawson, Morgan, Capriccioso, Torres, Weiskind, Stratton, Wies, Aleman, Ostrander, Maloney

Description: Possibly the most important step in the entire *GO TO 2040* process, this item involves communicating the plan's direction and preliminary recommendations to key stakeholders and implementing agencies. Because CMAP has limited implementation authority, it is critical that local, state, and other decision-makers be supportive of the direction and specific recommendations of the *GO TO 2040* plan. This task will involve extensive outreach to key stakeholders.

Products and Key Dates: Various publications and other documents will be produced to facilitate communication. Beginning in spring 2010 and coinciding with Plan preparation, staff will work to invite stakeholders from around the region to comment on the direction of the Plan.

REGIONAL WATER SUPPLY STUDY

Program Oversight and Project Manager: Tim Loftus

Team: H. Ahmed, A. Talbot, M. Elberts, M. Schneemann, Y. Capriccioso, J. Elam

Description: The project fulfills Executive Order 2006-1 with CMAP leading an 11-county collaborative planning effort in conjunction with the Illinois Department of Natural Resources (IDNR) and Illinois State Water Survey (ISWS). CMAP will continue to convene and direct the NE IL Regional Water Supply Planning Group that has been charged with



plan recommendations that reflect water-demand scenario impacts on the four water sources serving northeastern Illinois projected to 2050. CMAP will also lead promotion of plan implementation and a subsequent planning cycle to address ongoing and related issues.

The first half of FY '10 will be devoted to facilitating the regional discussion necessary for completing the regional water plan. Staff will continue to research, write, and respond to feedback as the plan evolves to reflect 21st century water issues that are new to Chicagoland, but now commonplace across the country. The second half of the fiscal year will be devoted to promoting the plan and assisting decisionmakers with plan implementation. CMAP staff expertise will continue to grow to meet near-certain demand for ongoing guidance as the region moves aggressively towards demand management and increased efficiency. To support this effort, CMAP will take advantage of its charter membership in the Alliance for Water Efficiency and participation in the US EPA's WaterSense Partnership program. CMAP also expects to be relied upon by both IDNR and ISWS as the regional conduit for new information and the regional link in a newly emerging state administrative framework of implementing state and regional water supply planning and management.

Products and Key Dates:

- Four RWSPG meetings: July, September, October, and December,
- Revised and expanded drafts of the regional water plan to be discussed at each of the monthly meetings,
- The Northeast Illinois Water Demand/Supply Plan published in December 2009,
- Integration with the GO TO 2040 Plan, and
- Reconstitution of the NE IL Water Planning Group the deliberative body for regional plan refinement and ongoing implementation; 3rd Quarter with first meeting in 4th Quarter.

Long Range Planning - Budget

Long Range Planning	Long Range			Water Supply	
Funding Source	UWP	General	CCT	IDNR	Total
		Fund			
Key	10-0715-10-00	90-0000-10-00	80-9703-10-09	50-8682-10-09	
PERSONNEL					
Salaries	1,473,828		65,650	28,489	1,567,967
Retirement & Social Security	394,893		15,933	6,914	417,740
Fringe Benefits	206,615		6,730	267	213,611



Long Range Planning		Long Range		Water Supply	
Funding Source	UWP	General Fund	CCT	IDNR	Total
Key	10-0715-10-00	90-0000-10-00	80-9703-10-09	50-8682-10-09	
Interns	50,000			10,000	60,000
Total, Personnel	2,125,336		88,312	45,670	2,259,318
Employee Months	264.75		12.00	4.00	281
Indirect Charge	769,652		32,751	13,228	815,631
COMMODITIES					
Software-Small Value			5,000		5,000
Data Acquisition			27,500		27,500
Office Supplies	5,000			1,000	6,000
Total, Commodities	5,000		32,500	1,000	38,500
OPERATING					
Staff Assoc. Membership	2,500			500	3,000
CMAP Assoc. Membership				250	250
Postage/Postal Services	4,000			5,000	9,000
Miscellaneous	5,000			2,000	7,000
Meeting Expenses	20,000			1,000	21,000
Printing Services	80,000			15,000	95,000
Conference Registrations	5,000			2,000	7,000
Training & Education	3,000			1,000	4,000
Reimbursement					
Travel Expenses	28,000			8,000	36,000
Total, Operating	147,500		-	34,750	182,250
CONTRACTUAL SERVICES					
Professional Services**					
Research Assistants (UIC)	85,000				85,000
Consulting Services					
Energy Snapshot		52,500			52,500
U of I Extension				33,000	33,000
Strategic Implementation				50,000	50,000
Mico-Viz Participation			112,500		112,500
Strategic Communication			37,500		37,500
UWP FY 2008	31,167				31,167



Long Range Planning		Long Range			
Funding Source	UWP	General	CCT	IDNR	Total
		Fund			
Key	10-0715-10-00	90-0000-10-00	80-9703-10-09	50-8682-10-09	
UWP FY 2009	238,444				238,444
UWP FY 2010	600,000				600,000
Indicator Survey			150,000		150,000
Scenario Development			37,500		37,500
Total, Contractual Services	954,611	52,500	337,500	83,000	1,427,611
Total, Expenses	4,002,099	52,500	491,063	177,649	4,723,311
Total, expenses	4,002,099	32,300	491,003	177,049	4,723,311
REVENUE					
UWP Operating - FY2010	2,505,990				2,505,990
Match	626,498			-	626,498
UWP Contracts	695,689				695,689
Match	173,922				173,922
CCT			491,063		491,063
IDNR				177,649	177,649
UIC					0
General Fund	_	52,500		-	52,500
Total, Revenue	4,002,099	52,500	491,063	177,649	4,723,311

Long Range Planning - Consultant Services Detail:

PROPOSED	ESTIMATED	FUNDING SOURCE
<u>SUBCONTRACTS</u>	<u>AMOUNT</u>	
Research Assistants (UIC)	\$85,000	UWP 2010 - Operating
Snapshot Report	\$25,000	UWP 2010 – Contract
Financial Plan Assistance	\$75,000	UWP 2010 – Contract
Plan Policy Development	\$50,000	UWP 2010 - Contract
Capital Project Evaluation	\$100,000	UWP 2010 - Contract
Public Comment Preparation	\$75,000	UWP 2010 - Contract
Strategic Communication	\$162,500	UWP 2010 – Contract and Chicago Community Trust
Indicator Survey	\$250,000	UWP 2010 – Contract and Chicago Community Trust
Mico-Viz Consortium	\$112,500	Chicago Community Trust
Scenario Development	\$91,667	UWP 2008, 2010 - Contract and Chicago Community
		Trust
TRACC - Communication	\$27,000	UWP 2008 - Contract



Indicator Development	\$100,000	UWP 2009 - Contract
Economic Development	\$50,000	UWP 2009 - Contract
Public Financing Planning	\$88,444	UWP 2009 - Contract
Energy Snapshot	\$52,500	General Fund
U of I Extension Consortium	\$33,000	IDNR – Water Supply Study
(Water Supply Study)		
Strategic Implementation	\$50,000	IDNR – Water Supply Study
TOTAL	\$1,427,611	

TRANSPORTATION IMPROVEMENT PROGRAM (TIP)

The region is required to develop and maintain a fiscally constrained TIP which, together with the region's Plan, is conformed to the State's Implementation Plan to attain national ambient air quality standards. Projects under this program develop technical assistance and analysis to ensure maintenance of the transportation system in as good a state of repair as possible with extremely limited funds, at the same time preparing to implement priority programs and projects consistent with the region's vision when the federal, state and regional resources allow. This program implements the transportation component of our vision to integrate transportation and land use planning through creation of the region's Transportation Improvement Program.

Program Oversight: Management Staff, Patricia Berry

TIP Development and Implementation

Project Manager: Teri Dixon

Team: Alford, Berry, Frank, Johnson, Kos, Ostdick, Patronsky, Pietrowiak, Schaad, Allen,

Bright, Hardy, Lawson, Weiskind

Description: Work with local, county, regional, state and national partners to assure regional priorities are addressed and all available funding is used efficiently. Continually assess and influence capital and operational status of the transportation program to assure land use connection, preservation and improvement of our environment and sustainability of economic prosperity. Assure consideration of regional priorities regardless of fund source or implementing agency. Assure that fiscal constraint and all other applicable federal and state regulations are met. The anticipated approval of GO TO 2040 in early FY2011 will drive the TIP schedule. Work on developing a new TIP, conformity analysis, and conducting the call for projects will occur. To ensure the region's efficient use of all federal funds, active program management will be continued.

Products: TIP with updates or amendments (ongoing); Active program management reports



Page 20 of 70

FY10 Budget

(ongoing); obligation reports (ongoing); Expenditure reports (ongoing); Fiscal marks (as needed).

CMAQ Program Development

Project Manager: Holly Ostdick

Team: Alford, Berry, Dixon, Johnson, Kos, Patronsky, Pietrowiak, Schaad, Allen

Description: The CMAQ Program for FY 2010 will focus on active program management. CMAQ projects have been evaluated for potential air quality benefits, including the reduction of volatile organic compounds, nitrogen oxides, fine particulate matter, single occupancy vehicle trips and vehicle miles traveled. The timely progress of CMAQ projects will help move the region toward attainment of the National Ambient Air Quality Standards. The monitoring of projects programmed with CMAQ funding involves active program management (initiated in FY 2009) which will be significant portion of activity for this fiscal year. It includes communication with mayors, other municipal and county representatives, transit implementers, the Planning Liaisons and IDOT, as well as interactions with the CMAP policy bodies.

Products and Key Dates: FY 2010-11 proposed CMAQ program (July 2009); Proposed CMAQ projects to be withdrawn (October 2009): FY 2010-11 final CMAQ program (November 2009); Proposed CMAQ projects to be withdrawn (May, 2010); Analysis of CMAQ Project cost revisions (ongoing)

Conformity of Plans and Program

Project Manager: Ross Patronsky

Team: Alford, Berry, Dixon, Kos, Ostdick, Rodriguez, Schaad, Bozic, Heither, Wies

Description: Northeastern Illinois does not attain national ambient air quality standards for certain pollutants. It is classified as a moderate non-attainment area for the 8-hour ozone standard, and a non-attainment area for the annual fine particulate matter (PM2.5) standard. It must implement a transportation program which will help to reduce levels of these pollutants to national standards by 2010. As part of the transportation planning and programming process, the impact of proposed transportation activities on the region's air quality is evaluated. This evaluation, called a conformity analysis, is submitted to the Illinois Environmental Protection Agency and US Environmental Protection Agency for their review before a long-range regional transportation plan (*GO TO 2040 Plan*) or Transportation Improvement Program (TIP) is approved. The conformity analysis must demonstrate that the emissions resulting from the GO TO 2040 Plan and TIP meet the requirements of ("conform with") the regulations governing air quality.

Products and Key Dates: Semi-Annual Conformity Determinations (October 2009 and March 2010); Findings from consultation meetings (ongoing); updated conformity documentation



Page 21 of 70

TIP - BUDGET

TIP	
Funding source	UWP
Key	10-0715-20-00
<u> </u>	
PERSONNEL	
Salaries	617,181
Retirement & Social Security	192,588
Fringe Benefits	62,834
Interns	3,000
Total, Personnel	875,603
Employee Months	100.80
Indirect Charge	323,610
OPERATING	
Staff Assoc. Membership	1,000
Postage/Postal Services	500
Miscellaneous	1,000
Conference Registrations	1,000
Training & Education Reimbursement	1,000
Travel Expenses	10,000
Total, Operating	14,500
CONTRACTIVAL GERMANICE	
CONTRACTUAL SERVICES	20,000
Software Maintenance (TIP database) UWP FY 2007	20,000 32,700
UWP FY 2010	150,000
Total, Contractual Services	202,700
Total, Contractual Services	202,700
Total, Expenses	1,416,413
REVENUE	
UWP Operating - FY2010	986,970
Match	246,743
UWP Contracts	146,160

Page 22 of 70 FY10 Budget

TIP		
Funding source	UWP	
Key	10-0715-20-00	
Match	36,540	
Total, Revenue	1,416,413	

TIP - Consultant Services Detail:

PROPOSED SUBCONTRACTS	ESTIMATED AMOUNT	FUNDING SOURCE
TIP Database, Phase II	\$32,700	UWP 2007 - Contract
TIP Database, Phase III	\$40,000	UWP 2010 – Contract
CMAQ Analysis	\$110,000	UWP 2010 – Contract
TIP Database Software Maintenance	\$20,000	UWP 2010 - Operating
TOTAL	\$202,700	

CONGESTION MANAGEMENT PROCESS

This program addresses the need to effectively manage the region's transportation system. The management and operational strategies developed will include intelligent transportation systems, bicycle and pedestrian policies, managed lanes, transit enhancements and improvements to the freight system. Efforts to improve the safety of the transportation system will be a special focus within this project.

Program Oversight: Management Staff, Thomas Murtha

Intelligent Transportation Systems (ITS)

Project Manager: Claire Bozic

Description: This project supports regional Intelligent Transportation Systems (ITS) implementation within the metropolitan transportation planning process. ITS facilitates more efficient use of transportation resources by providing information on incidents, congestion, and other operations characteristics. ITS is used for both transportation planning and daily operations.

Products and Key Dates: Regional ITS Plan (June 2010); Regional ITS Architecture (ongoing)

Performance Monitoring

Project Manager: Tom Murtha

Team: P. Frank, A. Nicholas, D. Rice, J. Rodriguez, T. Schmidt



Page 23 of 70

Description: This project supports regional transportation system data collection and analysis in support of the Congestion Management Process. The project also provides data input for regional transportation indicators included in the Indicators Project.

Products and Key Dates: Update of Highway Safety Overview (November 2009); Update of Freeway Congestion Data and Scans (October 2009); Update of VMT Report (December 2009); On-time Performance (January 2010); System Accessibility Report (March 2010); Minimum of 6 Additional Performance Measures Reports (June 2010)

Congestion Management Strategy

Project Manager: Tom Murtha

Team: P. Frank, A. Nicholas, D. Rice, J. Rodriguez, T. Schmidt

Description: In cooperation with our partners, this project identifies, evaluates, and implements, as appropriate, strategies to address regional congestion. The project provides primary input for the Congestion Management Process. The project will also support the formation and development of a Regional Transportation Operations Coalition to improve communications and transportation operations efficiency in metropolitan Chicago.

Products and Key Dates: Green Lanes Highway Transit Coordination (January 2010); Congestion Management Process (On-Going); Congestion Management Strategies (On-Going)

Freight Analysis

Project Manager: Roseann O'Laughlin

Description: In cooperation with our partners, this project identifies, evaluates, and implements, as appropriate, strategies to address regional freight needs. The project also addresses the impact of freight on regional communities.

Products and Key Dates: Regional Freight Plan Recommendations (January 2010); Freight Indicators (On-Going); Recommended Intermodal Freight Connectors (January 2010)

Bicycle and Pedestrian Plan Implementation

Project Manager: John O'Neal

Description: In cooperation with our partners, this project identifies, evaluates, and implements, as appropriate, strategies to facilitate walking and bicycling in the region, including for access to transit.

Products and Key Dates: Soles and Spokes workshops (on-going); development and promotion of walking and cycling strategies in the Soles and Spokes planning process context(on-going); public right-of-way accessibility (on-going); facility and plan inventories (on-going)



Highway and Transit Project Analysis

Project Manager: Claire Bozic

Team: J. Drennan, T. Fifer, J. Rodriguez

Description: Provide traffic projections for state, county and municipal partners in support of project implementation. Provide modeling assistance for major highway and transit project studies. Provide regional model information and user support for implementer planning studies. Represent CMAP on technical advisory Committees established to support project and corridor studies. Review and comment on transportation planning studies.

Products and Key Dates: Traffic projections, datasets, support and written comments on an ongoing basis.

Congestion Management Process – Budget

Congestion Management	
Funding source	UWP
Key	10-0715-30-00
PERSONNEL	
Salaries	486,759
Retirement & Social Security	131,827
Fringe Benefits	67,767
Interns	20,000
Total, Personnel	706,353
Employee Months	91.00
Indirect Charge	254,538
COMMODITIES	
Publications	1,000
Total, Commodities	1,000
OPERATING	
Staff Assoc. Membership	1,500
Meeting Expenses*	500
Conference Registrations	1,000
Training & Education Reimbursement	1,000
Travel Expenses	15,000
Total, Operating	19,000



Page 25 of 70 FY10 Budget

Congestion Management	
Funding source	UWP
Key	10-0715-30-00
CONTRACTUAL SERVICES	
UWP FY 2007	85,078
UWP FY 2009	299,942
Total, Contractual Services	385,020
Total, Expenses	1,365,911
REVENUE	
UWP Operating - FY2010	784,713
Match	196,178
UWP Contracts	308,016
Match	77,004
Total, Revenue	1,365,911

Congestion Management Process - Consultant Services Detail:

PROPOSED SUBCONTRACTS	ESTIMATED AMOUNT	FUNDING SOURCE
CMAQ Evaluation	\$85,078	UWP 2007 - Contract
Freight Snapshot	\$299,942	UWP 2009 – Contract
TOTAL	\$385,020	

TECHNICAL ASSISTANCE

This program offers direct assistance to local agencies and officials to help them prepare comprehensive plans, address land use, planning, zoning and development issues and use geographic information system tools and data in decision making. All activities are designed to build both local and regional capacity efforts in land use and transportation planning.

Program Oversight: Management Staff

External Data Request Coordination

Project Manager: Jon Hallas

Team: S. Okoth, B. Rademacher, other relevant staff from other administrative groups Description: This project will document all technical assistance and data requests to the agency.

Staff members regularly receive requests from local/county governments and a wider



Page 26 of 70

audience. All responses to data and information requests received are documented. These responses provide municipalities with information and research assistance in areas such as demographics, socioeconomics and economic data.

Products and Key Dates: Responses to requests and quarterly reports on staff activity (ongoing and quarterly); Census data reports on Web site (ongoing); responses to FOIA requests (as needed)

Corridor Development Initiative

Project Manager: Erin Aleman

Team: S. Ostrander

Description: The CDI tool helps communities understand how density, affordability, and proximity to transit, can make new development feasible for developers. The tool will be targeted to communities that have a need for housing development but are facing greater challenges than they can overcome alone.

Products and Key Dates: Release of an application process for select CDI communities; in partnership with MPC implement this program in two-three communities.

Return on Investment Model

Project Manager: Stephen Ostrander

Team: other staff from Planning and Community and Technical Assistance

Description: Municipalities often lack the tools to determine the financial feasibility of development projects, especially within confines of specific land use regulations. This may result in development and planning that is not based on the realities of the area and will have limited long-term success. CMAP is in a position to provide municipalities with the information needed to improve their planning process and ideally their choices, through the use of the Return on Investment (ROI) tool. This will allow CMAP to support housing development that will better meet the needs of the region's residents, strengthen our relationship with municipal planners, and better integrate housing into CMAP work. While FY 2009 work focused primarily on development of the model and the training manual, FY 2010 work will focus primarily on monthly trainings

Products and Key Dates: Trainings for municipalities (ongoing).

Economic Impact Analysis

Project Manager: Brian Rademacher

Team: Okoth, Reise

Description: The impact analysis is used to assist economic developers and planners in making informed decisions as it relates to economic development activity in their area.

Products and Key Dates: Reports and presentations to local officials who have requested an



Page 27 of 70 FY10 Budget

analysis for a project, including specific impacts studies on theme related issues such as Cargo-Oriented Development, major interchange constructions, and other major projects that have requested assistance.

Economic Development Analysis

Project Manager: Brian Rademacher

Team: Hallas, Reise

Description: Cluster reports for each county will be prepared, this will include identifying clusters at the county level, identify the dominant industries for potential targeting. An asset map will also be created designed to complement the economic analysis results. The map will highlight major assets in the region, which can also be used as a technical assistance tool to assist economic/community development professionals and urban planners.

Products and Key Dates: Detailed reports and presentations to local officials on all cluster findings (on-going); Individual county cluster reports (August/ Oct); Asset map which highlights industrial base, human capital, and infrastructure (September); Asset map highlighting additional asset types financing capital, connective organizations (December). Targeted Industry reports (Jan-May)

Summits and Roundtables

Project Manager: Bola Delano Team: Rademacher, Reise

Description: CMAP facilitates and coordinates leadership meetings, summits, and roundtables with private and community sectors throughout the region. These events bring together economic and community development practitioners, transportation and land use planners, private businessmen and women, and public officials to discuss and coordinate efforts in economic and community development.

Products and Key Dates: 4 workshops a year and 3 partnership events

Green Initiatives

Project Manager: Lori Heringa Team: Rademacher, Reise

Description: The purpose of this project is to build upon and expand the green practices for local governments' initiative on energy and green buildings and green jobs. A series of workshops will be convened for the purpose of local governments to share best practices, mitigation strategies and other experiences regarding energy with an emphasis on green buildings and green jobs. A handbook for local governments on energy and green building



Page 28 of 70

best practices will be produced. A secondary deliverable of this project will be to feature spotlights on green communities and their strategies to attract green jobs. All products will be highlighted on the CMAP Web site. A panel session will be held on green jobs to kick off an initiative to educate and promote the industry in the region.

Products and Key Dates: Workshops for local governments on best practices on energy efficiency and green buildings; handbook for local handbook on energy and green buildings; a panel session on green jobs; and 6 write-ups for CMAP Web site based on interviews with communities conducting selected green practices.

Midewin Alternative Transportation Study

Project Manager: Ty Warner

Team: S. Ostrander, Heringa, O'Neal

Description: The Midewin Alternative Transportation project utilizes the FTA's Alternative Transportation in the Parks and Public Lands program to create a plan for linking the Midewin National Tallgrass Prairie to the Chicago metropolitan region. The plan will review and evaluate options for bringing residents from metropolitan Chicago to and within Midewin, and address the greater challenges of carrying metropolitan visitors from an urban context to a native prairie environment.

Products and Key Dates: An Alternative Transportation Plan for Midewin Tallgrass Prairie (December 2010).

Regional Brownfield Inventory

Project Manager: Paul Reise

Description: To implement and sustain a collaborative relationship with US EPA, IL EPA, and local jurisdictions to coordinate a program of activities encouraging sustainable solutions for brownfield and other development within Northeastern Illinois.

Products and Key Dates: Regional Brownfield inventory- develop a comprehensive list of sites with potential environmental remediation needs; Convene stakeholder workshops in each county; Develop application instructions and provide technical assistance on grant submission; Brownfield workshops and webcasts promoting best practices; Co-Host a Regional Brownfield Conference and assist communities to prioritize sites in line with the *GO TO 2040* regional planning process.

Regional Partners/Planning Profession Support

Project Manager: Ty Warner Team: All C&TA staff, Morgan

Description: This project involves coordination with elected officials, counties, municipalities,



Page 29 of 70 FY10 Budget

planning officials and outside associations and groups to identify and addressing areas of mutual concern, coordinate planning technical activities and raise the profile of CMAP as a regional coordinator and valuable contributor to the knowledge base of municipal and county planning staff.

Products and Key Dates: Planning Commissioners Training (on-going); monthly or bi-monthly county planning meetings (on-going); County Engineers meetings (quarterly); Staff planning support to the Upper Midwest American Planning Association Conference (September 2009), support for Chicago Metro Section monthly programs, CMAP professional contribution to the Municipal Design Network and CNU Illinois symposiums, municipal and county plan inventory and review Updating of Compendium of Plans (includes assessment of plan strengths, comparative study, and identification of exemplary references, and review and feedback on draft plan submissions), community assistance with comprehensive planning using Centers Toolkit and other participatory tools, CMAP representation for subarea planning studies, partner with RTA on TOD promotion and implementation, and similar professional and community-building programs.

Public Private Partnership Development

Project Manager: Bola Delano

Team: P. Reise, Lawson

Description: To develop a public private partnership taskforce for transit providers in the region and to develop an Industry advisory group to work directly with the Executive Director.

Products and Key Dates: 4 meetings a year with Industrialists and transit companies focusing on developing a working strategy to promote private sector involvement in regional planning.

Full Circle Expansion and Enhancements

Project Manager: Sef Okoth

Team: J. Hallas, B. Rademacher, P Reise

Description: This initiative involves working with the Council of Governments (COGs) and Council of Mayors (COMs) to expand Full Circle mapping and planning activities outside the City of Chicago. Staff will work with Full Expansion Grant recipients (Barrington, S. Elgin, Carpentersville, Yorkville and Evanston) to develop their data collection programs to ensure that they gather relevant and accurate information to support local planning activities. Staff will also assist the Village of Long Grove map their commercial district. Staff will supervise individual projects ensure overall coordination and prioritization of the data fields to be considered for each project. - Ongoing

Products and Key Dates: A pool of local datasets and maps to support planning initiates such as business attraction & retention, management of floodplains and parkways (April 2010)



Page 30 of 70

Full Circle Planning and Programming Support

Project Manager: Sef Okoth

Team: J. Hallas, Rademacher, Lawson

Description: This is designed to provide data collection and mapping assistance for different programs and planning initiatives in the City of Chicago. Consists of four main initiatives:

- I. Citywide Commercial Corridor Mapping: involves working with Chicago Association of Realtors and the Chaddick Institute for Metropolitan Development at DePaul to map main commercial corridors in 77 Chicago Community Areas (CCA).
- II. Chicago Community Health Worker (CHW) Survey and mapping: Involves working with Chicago Department of Public Health, Health Connect One and Chicago State University among other partners to identify and map CHW/Promoting programs in Chicago including; geographic coverage, resources needed, programs and services offered.
- III. *CPS Community Resource Mapping*: Involves working with Chicago Public Schools and Egan Urban Center at DePaul to identify and map community resources around underperforming schools. The main goal is to leverage local resources and encourage community involvement in improving academic achievements in underperforming public schools
- IV. Responding, when feasible, to general requests for maps and datasets

Products and Key Dates: Datasets and maps that will provide insight on property values, vitality, and density of the main commercial corridor in Chicago neighborhoods (March 2010); A report that will provide insight and inform policy recommendations on CHW/promotore programs and support their sustainability (RP Pilot, June 2010); A database of community resources that can be leveraged to narrow the achievement gaps between Chicago Public Schools (March 2010)

Technical Assistance Providers Coordination

Project Manager: Stephen Ostrander

Description: Coordination of all technical assistance providers' efforts in the region to build regional capacity by providing a regional database of service and products designed to assist communities and organizations in their community development efforts.

Products and Key Dates: Technical Assistance Providers Network: bi-monthly meetings (6 per year); Technical Assistance Providers Directory: Continue to populate Directory with technical assistance resources/projects carried out by CMAP as well as partner agencies/organizations in the region; Solicit additional information from CMAP colleagues and outside organizations as needed.



Technical Assistance – Budget

Technical Assistance	<u></u>			
Funding Source	UWP	MacArthur	Midewin	Total
Key	10-0715-40-00	80-8678-20-09	10-9705-20-09	
- 7				
PERSONNEL				
Salaries	502,182	18,698	62,586	583,466
Retirement & Social Security	145,107	4,724	16,457	166,288
Fringe Benefits	91,334	4,792	9,282	105,408
Interns	10,000	5,000	0	15,000
Total, Personnel	748,623	33,214	88,325	870,162
Employee Months	87.70	4.80	12.0	105
Indirect Charge	273,923	10,463	32,756	317,142
COMMODITIES	•		=00	• =00
Publications	2,000	0	500	2,500
Data Acquisition			2,000	2,000
Office Supplies	1,000		500	1,500
Total, Commodities	3,000	0	3,000	6,000
OPERATING				
Staff Assoc. Membership	2,000			2,000
Postage/Postal Services	1,000	0	1,000	2,000
Legal/Bid Notices	1,000		500	500
Miscellaneous	1,500	0	3,000	4,500
Meeting Expenses*	5,000	500	4,500	10,000
Printing Services	-	300	10,000	10,000
Conference Registrations	4,000		10,000	4,000
Training & Education Reimbursement	1,000			1,000
Travel Expenses	12,000	500	1,500	14,000
Total, Operating	26,500	1,000	20,500	48,000
7 1	,	,	,	· · · · · · · · · · · · · · · · · · ·
OCCUPANCY EXPENSES				
Telecommunications		3,000		3,000
Total, Occupancy Expenses		3,000		3,000
CONTRACTUAL SERVICES				
Professional Services**				
Research Assistants (UIC)	28,500			28,500

Technical Assistance				
Funding Source	UWP	MacArthur	Midewin	Total
Key	10-0715-40-00	80-8678-20-09	10-9705-20-09	
Consulting Services				
Alternative transportation Analysis			90,000	90,000
Parcel Map Development		10,000		10,000
UWP FY 2008	127,114			127,114
UWP FY 2010	125,000			125,000
Total, Contractual Services	280,614	10,000	90,000	380,614
PASS THROUGH GRANTS				
Midewin			4,500	4,500
Total		0	4,500	4,500
Total, Expenses	1,332,661	57,678	239,080	1,629,419
REVENUE				
UWP Operating - FY2010	864,437			864,437
Match	216,109	-		216,109
UWP Contracts	201,691			201,691
Match	50,423			50,423
MacArthur		57,678		57,678
Midewin			239,080	239,080
Total, Revenue	1,332,661	57,678	239,080	1,629,419

Technical Assistance - Consultant Services Detail:

PROPOSED SUBCONTRACTS	ESTIMATED AMOUNT	FUNDING SOURCE
Research Assistants (UIC)	\$28,500	UWP 2010 - Operating
Alternative Transportation Plan	\$90,000	FTA Midewin Grant
Planning Law Brochure	\$50,000	UWP 2010 – Contract
Cluster Analysis	\$75,000	UWP 2010 – Contract
Full Circle Grants	\$93,525	UWP 2008 - Contract
Economic Development Tool	\$20,785	UWP 2008 - Contract
Greenway Maps	\$12,804	UWP 2008 - Contract
Parcel Map Development	\$10,000	MacArthur
TOTAL	\$380,614	



POLICY DEVELOPMENT AND STRATEGIC INITIATIVES

The overarching aim of CMAP's Policy Development is to provide research, analysis and development of polices to support, promote and integrate transportation and land use planning. Another vital goal is to improve CMAP's capacity to understand and communicate the significant impacts that land-use and transportation decisions have on each other and housing, economic and community development, natural resources, and human services. This project will also coordinate the policy development activities across all functions of the agency.

Program Oversight: Management Staff

CMAP and MPO Committee Support

Description: Provides staff support to the CMAP Board, the MPO and the committees that report to both policy boards.

Team: J. Allen, P. Berry, J. Bright, L. Deuben, T. Dixon, J. Leary, J. Elam, H. Morgan, B. Rademacher, T. Warner, R. Pietrowiak

Policy Development for CMAP Regional Focus Areas

Team: A. Byrne, L. Deuben, J. Elam, J. Leary, D. Ferguson, M. Maloney, B. Baden, T. Garritano, Ahmed, Talbot

Description: While much of CMAP's policy development activities will occur through the *GO TO 2040* planning process, the purpose of this task is for the deployment of communication tools, principles and/or initiatives which can be undertaken by staff in FY '10 alongside the Plan's development. In FY '09, this team undertook a variety of tasks, including 1) finalizing a "federal-metro framework" for the CMAP Board's endorsement; and 2) developing CMAP's approach to the American Recovery and Reinvestment Act. In FY 2010, this team will structure its work around the major upcoming legislative initiatives at the State and Federal level, including federal transportation reauthorization, energy and climate change bills, a State capital bill, and other State legislation.

Products and Key Dates: Deliverables are as-needed and typically take the form of policy briefs or press releases to the CMAP Board or other committees, regional media outlets, or other regional stakeholders. Local model ordinances for water infrastructure will also be produced under this project heading.

Housing Policy & Initiatives

Project Manager: Lee Deuben



Description: CMAP's initiatives seek to integrate housing into the long range comprehensive planning processes as well as to be responsive to current housing market conditions. The CMAP Board calls for the agency to address housing issues as part of the overall comprehensive plan, particularly addressing housing conditions, type, affordability, and location. To meet regional priorities, the location, availability, and affordability of housing needs to balance with that of jobs, access to transportation, and protection of open space and natural resources. CMAP seeks to explore sound policy decisions that assure residents of northeastern Illinois safe, decent and affordable places to live.

Products and Key Dates:

- Regional Homeownership Preservation Initiative (RHOPI): meets on a monthly basis to share information and assure that strategies are aligned. CMAP, MMC, MPC and CM2020 continue to lead the efforts in addressing vacant and foreclosed properties in the Chicago region. CMAP will continue moving the vacant and foreclosed property initiatives of the RHOPI action plan forward through FY2010.
- Municipal Best Practices on Mitigating the Impact of Foreclosures: CMAP, in partnership with the MMC and BPI, is developing a best practice manual for addressing foreclosures. The manual will include model ordinances and case studies from around the region of communities taking measures to address vacant buildings as a result of foreclosures. This information will be updated on a regular basis as new information and best practices emerge.
- Neighborhood Stabilization Program Initiatives: CMAP has facilitated information sharing among the NSP grantees from ARRA, which is key to leveraging additional assistance and maximizing impact. CMAP currently maintains a group NSP list serve and coordinates information sessions for the recipients of NSP. CMAP will continue coordinating NSP efforts through FY2010.
- CMAP will offer a range of assistance to state and local agencies in helping to coordinate
 efforts that will strengthen the region's competitive advantage, especially in regards to
 ARRA and other federal funds. This assistance includes measuring the economic impact
 of proposals and coordination with key stakeholders that can implement a successful
 program.

Transportation Policy & Initiatives

Project Manager: Doug Ferguson

Description: CMAP will address emerging challenges and issues arising from transportation policies and planning on the national, state and local levels. Our region needs to help shape the policies and programs that will dictate the role transportation plays in our communities and seek to align our national, state, and local transportation policies with an array of issues including climate change, housing, health, economy and sustainability. The U.S. Congress over the next year will be working towards a new federal transportation authorization bill



Page 35 of 70

along with legislation on a national climate change bill. The debate and discussion of climate change has a heavy focus on transportation and its role for reducing green house gas emissions. It will be critical to the region that CMAP have a concise policy that can feed into the development of the new transportation bill.

Products and Key Dates: Federal transportation authorization bill policy brief to CMAP Board; other policy briefs as topics and legislation arise.

Financial Plan

Project Manager: Matt Maloney

Team: Baden

Description: This project reflects CMAP's interest in documenting and analyzing a range of public finance issues in the Chicago metropolitan region. Much of this project is aligned with *GO TO 2040*. Deliverables along the critical path of the Plan include determining the Plan's fiscal constraint for transportation revenues and expenditures and assessing the costs of strategies in the Plan's preferred scenario. The primary milestone of this project under the policy development program is the release of a "snapshot-style" technical report, in the winter of 2010, which focuses on historical trends as well as current relevant policy issues related to taxation and other public finance issues in the region.

Products and Key Dates: Release of Financial Plan report is scheduled for the winter of 2010. The fiscal constraint for transportation is scheduled to be completed in the winter of 2010 along with an accompanying report to fulfill federal requirements.

Legislative Analysis

Project Manager: Jock Hardy

Team: Allen, Pineyro, other relevant staff

Description: This project informs the policy development and agency initiatives by monitoring the state legislative process and performing analysis of bills that impact CMAP and or regional issues and developing the appropriate agency position to legislative matters. Information will be provided to the Illinois General Assembly on CMAP and regional issues.

Products and Key Dates: Weekly legislative committee report (Ongoing during Session); Legislative recap (Due two months after session ends).

CMAP Annual Report

Team: J. Leary, T. Garritano

Description: Annual report describing overall CMAP progress toward key milestones.

Product and Key Dates: FY '08 CMAP Annual Report



Page 36 of 70 FY10 Budget

Future Leaders in Planning (FLIP)

Project Manager: Andrew Williams-Clark

Team: Aleman, Torres, Morgan

Description: This is a development program for high school students. Selected participants will collaborate with and learn from elected officials and planners who are developing the new GO TO 2040 comprehensive regional plan. The program runs from September 2009 to March 2010 and provides ongoing leadership development, teaching them about past, present, and future regional planning issues from elected officials, community leaders and CMAP staff. Through multimedia tools, interactive activities and field trips, students go "behind the scenes" to explore our region's communities. Topics include: transportation, housing, human services, land use, economic development and the environment. In addition to learning how local governments interact to address these important regional needs, students will have opportunities to engage with other students to think about the ways planning could be improved and/or changed. Students will present their resolutions at the end of the sessions to the CMAP Board.

Products and Key Dates: Recruitment guide with application, Program curriculum, CMAP Guide, and other printed materials including a map of the region.

Task timeframe:

- Student selection & notification (July)
- Contract to develop curriculum (summer)
- Partner commitments (summer)

Policy Development and Strategic Initiatives – Budget

Policy Development		F	FLIP		
Funding source	UWP	UWP	General Fund	General Fund	Total
Key	10-0715-50-00	10-0715-11-00	90-0000-11-00	90-0000-50-00	
PERSONNEL					
Salaries	1,081,159				1,081,159
Retirement & Social Security	300,729				300,729
Fringe Benefits	114,987				114,987
Interns	40,000				40,000
Total, Personnel	1,536,875	-		0	1,536,875
Employee Months	136.20				136.20



Policy Development		F	LIP		
Funding source	UWP	UWP	General Fund	General Fund	Total
Key	10-0715-50-00	10-0715-11-00	90-0000-11-00	90-0000-50-00	
Indirect Charge	555,126				555,126
COMMODITIES					
Publications	2,000				2,000
Office Supplies		1,600			1,600
Total, Commodities	2,000	1,600	-	0	3,600
OPERATING					
Staff Assoc. Membership	500				500
CMAP Assoc. Membership	25,000				25,000
Postage/Postal Services	2,000	300			2,300
Legal/Bid Notices				4,000	4,000
Miscellaneous	4,000		2,400		6,400
Meeting Expenses*	3,000		5,150		8,150
Printing Services	3,000	700			3,700
Conference Registrations	8,000				8,000
Training & Education	2,500				2,500
Reimbursement					
Travel Expenses	40,000	1,700	2,650		44,350
Total, Operating	88,000	2,700	10,200	4,000	104,900
CONTRACTUAL SERVICES					
Consulting Services					
Federal Policy Analysis				35,000	35,000
UWP FY 2009	50,000				50,000
Total, Contractual Services	50,000			35,000	85,000
Total, Expenses	2,232,001	4,300	10,200	39,000	2,285,501
REVENUE					
UWP Operating - FY2010	1,745,601	3,440			1,749,041
Match	436,400	860			437,260
UWP Contracts	40,000				40,000
Match	10,000				10,000
General Fund			10,200	39,000	49,200
Total, Revenue	2,232,001	4,300	10,200	39,000	2,285,501

Policy Development and Strategic Initiatives - Consultant Services Detail:

PROPOSED SUBCONTRACTS	ESTIMATED AMOUNT	FUNDING SOURCE
Federal Government Legislative Outreach Services	\$35,000	General Fund
Local Government Liaison	\$50,000	UWP 2009 – Contract
TOTAL	\$85,000	

DATA DEVELOPMENT AND ANALYSIS

This program includes tasks needed to prepare primary datasets that originate with CMAP as well as those developed by other sources. Data collection is an important aspect of CMAP's expanded planning responsibilities. It permits the integration of environmental, transportation, housing, economic development, socio-economic and land use planning data. These efforts will be critical to establishing base datasets for evaluating projects of regional significance. This program is also critical to facilitate the electronic exchange of raw data within and between CMAP and other agencies and organizations. Establishing strong and robust data exchange agreements and protocols between governments and organization is critical to maintaining current and credible planning data resources.

Program Oversight: Management Staff

Urban System Model Development

Project Manager: Kermit Wies

Team: Bozic, Clark, Heither, Stratton

Description: This is a multi-year effort to advance the practice of land use and modeling in the Chicago region. FY09 included hosting a symposium on activity-based modeling and a consultant contract to design a long-term modeling work program for CMAP. FY10 will focus on development and implementation of advanced travel flow microsimulation and enhanced econometric modeling of urban activity.

Products and Key Dates: Executable model code, documentation and staff training (ongoing). Strategic Plan for Advanced Model Practice (January).

Travel and Activity Survey Program

Project Manager: Sandy Perpignani

Team: Fifer, Fijal



Description: Develop a community of users around existing Travel Tracker and Water Supply Survey products. Continued quality assurance and control of Travel Tracker and Water Supply datasets.

Products and Key Dates: Three sample In-house survey instruments (January). Report on qa/qc efforts posted to CMAP Wiki (June).

Land Use Inventory

Project Manager: David Clark Team: J. Drennan, Fijal, Morck

Description: Development of a new method for gathering information for future Land Use Inventory products. FY09 included completion of the 2005 inventory, a heavily labor-intensive effort. FY10 will focus on developing the tools and techniques needed to automate data interpretation and to introduce a system for posting regular updates.

Products and Key Dates: Design documentation, work plan for ongoing management and staffing, schedule for product development, ongoing data collection. Design document for new Land Use Inventory System (January). Work Plan for implementation of new system (June).

County and Municipal Socioeconomic Inventory

Project Manager: Jack Pfingston

Team: Dryla-Gaca, Fifer, Fijal, Morck, Pedersen, Perpignani

Description: Field deployment of Future View tool for gathering growth and development at the local level. FY09 included completion and testing of the new software application and its initial deployment in the field. FY10 will focus on continued field deployment and dissemination of results.

Products and Key Dates: Full documentation of field results for internal use, systematic comparison of results with *GO TO 2040* strategies and scenario modeling results, summary results posted for public review (January). Ongoing inventory of communities (avg. 6 per month).

Transportation System Inventory

Project Manager: Craig Heither

Team: Dryla-Gaca, Fifer, Pedersen, Hallas

Description: Continued management and maintenance of transportation datasets used for travel demand forecasting. FY09 included completion of a major update to base transportation datasets. FY10 will focus on ensuring that base datasets can support



intensive use in support of *GO TO 2040* scenario evaluation, Air Quality Conformity, and Urban System Model Development.

Products and Key Dates: Highway and transit system modeling datasets in formats suitable for analysis and scenario evaluation (ongoing, as needed for program evaluation)

Developing the Process and Reviewing Developments of Regional Importance (DRI)

Project Manager: K. Wies

Team: T. Fifer, Senior Analysts and committee liaisons as needed.

Description: We anticipate that the Board will approve a DRI review process by the end of FY 09. In FY 10, staff will carry out the procedures and process as described in the Board approved DRI process.

Products and Key Dates: Draft report on the regional impacts of a "development of regional importance" as dictated by the review process.

Local Crash Data Collection

Project Manager: Jan Drennan

Team: J. Drennan

Description: Development of X,Y coordinate data in decimal degrees for each serious injury or fatality accident in the seven county region for 2001 through 2004 using scanned police reports from IDOT. January 2009 marked the completion of all counties except Cook. Coordinate data for all counties except Cook has been sent to IDOT. Work ceased until July 2009 when more police reports were received from IDOT for Cook County 2004.

Products and Key Dates: Work on locating the accident sites in Cook County began again July 2009 after receiving more police reports from IDOT. Goal is to locate all sites in Cook 2004 by Nov 2009 and then to work on Cook 2001 – 2003 as scanned police reports for these years are received from IDOT.

Data Development and Analysis - Budget

Data Development & Analysis		Local Crash	
Funding Source	UWP	IDOT	TOTAL
Key	10-0715-60-00	20-8694-40-09	
PERSONNEL			
Salaries	513,462	5,258	518,720
Retirement & Social Security	137,255	1,276	138,531
Fringe Benefits	53,076	160	53,236



Data Development & Analysis		Local Crash	
Funding Source	UWP	IDOT	TOTAL
Key	10-0715-60-00	20-8694-40-09	
Interns	45,000	0	45,000
Total, Personnel	748,793	6,694	755,487
Employee Months	100.00	1.50	101.50
Indirect Charge	261,006	2,483	263,489
COMMODITIES	250,000		250,000
Commercial data purchase	350,000	0	350,000
Total, Commodities	350,000	0	350,000
ODER A TINIC			
OPERATING Staff Assas Mambaushin	1 000		1 000
Staff Assoc. Membership Miscellaneous	1,000		1,000 1,000
Conference Registrations	1,000 1,000		1,000
Training & Education Reimbursement	2,000		2,000
Travel Expenses	8,000		8,000
Total, Operating	13,000	0	13,000
Total, Operating	10,000		15,000
CONTRACTUAL SERVICES			
UWP FY 2007	73,726		73,726
UWP FY 2008	4,104		4,104
UWP FY 2009	349,967		349,967
UWP FY 2010	265,000		265,000
Total, Contractual Services	692,797	0	692,797
Total, Expenses	2,065,596	9,177	2,074,773
REVENUE			
UWP Operating - FY2010	1,098,239		1,098,239
Match	274,560		274,560
UWP Contracts	554,238		554,238
Match	138,559	2.1	138,559
Local Crash Data	200==00	9,177	9,177
Total, Revenue	2,065,596	9,177	2,074,773

Data Development and Analysis - Consultant Services Detail:



Page 42 of 70

FY10 Budget

PROPOSED SUBCONTRACTS	ESTIMATED AMOUNT	FUNDING SOURCE
Modeling Research	\$100,000	UWP 2010 – Contract
Regional Data Archive Demonstration	\$100,000	UWP 2010 – Contract
Data Dissemination and Visualization	\$65,000	UWP 2010 – Contract
Data Service	\$14,567	UWP 2009 - Contract
Modeling Research	\$200,000	UWP 2009 – Contract
Data Dissemination and Visualization	\$135,400	UWP 2009 - Contract
Travel Model Update	\$4,104	UWP 2008 - Contract
Population Synthesis	\$73,726	UWP 2007- Contract
TOTAL	\$692,797	

INFORMATION TECHNOLOGY MANAGEMENT

This program provides the design, acquisition, deployment and management of computing, telecommunications and data resources at CMAP. The program also facilitates the electronic exchange of raw data within and between CMAP and other agencies and organizations.

Program Oversight: Management Staff, Rogus

Internal Computer Infrastructure

Project Manager: Matt Rogus Team: Tiedemann, Stromberg

Description: Perform daily management and monitoring of internal network performance. Purchase and maintain server hardware systems, as well as any other equipment that

supports the use of servers.

Product: Functional and robust interface between internal network and Internet.

Web Environment Management

Project Manager: Lance Tiedemann

Team: Sanders

Description: Daily management and monitoring of Web-based network performance. Purchase and maintenance of server hardware systems, as well as any other equipment that supports the use of servers. Perform daily management, maintenance and monitoring of all Web-based network and communications equipment.

Product: Functional and robust interface between agency workstations and storage area network.



Application Software Management

Project Manager: Matt Rogus

Team: P. DuBernat

Description: Purchase, maintenance and management of application software including daily monitoring of all CMAP network and communications software and periodic assessment of software needs and oversight of license agreements.

Product: Legal and operational software applications.

Office Systems Management

Project Manager: Penny DuBernat

Team: Finance and Administration staff

Description: Daily management and monitoring of office technology systems including

telephone system and agency financial and personnel management software system

Product: Functional and robust office technology systems.

User Support

Project Manager: Ben Stromberg

Description: Serve as training and instructional resource for internal users. Serve as technical

intermediary in resolving IT related problems encountered by CMAP staff.

Products: Documentation of training and instructional resources. Documentation of IT-related

problems encountered by CMAP staff.

Regional Data Archive Demonstration

Project Manager: Greg Sanders

Team: Bozic, Wu, Zhang

Brief Description: Design and implement a Web-based data exchange medium for archived transportation data. This is intended to consolidate the archive objectives of the region's ITS and RTAMS program with the objective to offer partner agencies a Web-based data exchange medium for archived transportation data.

Products and Key Dates: A high-capacity storage area network housing archived transportation data sets. A content management system (CMS) allowing users to quickly find and evaluate archived transportation datasets. A query interface permitting basic analysis and visualization of database content. A file transfer protocol for uploading and downloading datasets to local systems. Design Document (January). Multi-year work plan (June).

Internal Wiki/Content Management System Development

Project Manager: Lance Tiedemann



Page 44 of 70 FY10 Budget

Team: Fijal, Perpignani, DuBernat

Brief Description: A Wiki allows users to collaboratively create, edit, link and organize their research. FY09 included establishment of a Web-based wiki for CMAP staff. FY10 will expand wiki functionality to include a Content Management System (CMS) servicing CMAP's internal network.

Products and Key Dates: A robust and functional Wiki/CMS to servicing the internal computer network. (Design Document (January). Multi-Year Work Plan (June). Deployment of CMS/Wiki tools to CMAP staff (ongoing).

Internal Data Library Management

Project Manager: Greg Sanders

Team: D. Clark, Fifer, Sanders, Zhang

Brief Description: Manage and maintain CMAP data library. Acquire and catalog new data. Retire obsolete datasets. Establish protocols for meta-data and attribution. Enforce proprietary dissemination and license agreements.

Products and Key Dates: Documentation of data library management practices. A well-organized and easy-to-use catalog of CMAP data assets for internal use and public review. (Implementation documentation (ongoing).

Data Dissemination and Visualization

Project Manager: Greg Sanders

Team: R. Krell, Wu. Other project managers from the TIP, FPA, and *GO TO 2040* projects are also involved in these efforts. Staff from External Relations and C&TA departments should help promote individual applications from this effort.

Brief Description: Develop Web data systems for display and dissemination of CMAP data. Create and manage Web-based mapping applications.

Products and Key Dates: Robust and reliable Web-based data dissemination applications.



Information Technology Management – Budget

Information Technology	
Funding source	UWP
Key	10-0715-70-00
PERSONNEL	
Salaries	557,078
Retirement & Social Security	156,075
Fringe Benefits	82,223
Total, Personnel	795,377
Employee Months	95.50
Indirect Charge	294,971
COMMODITIES	
Publications	1,000
Office Supplies	500
Total, Commodities	1,500
OPERATING	
Miscellaneous	1,000
Training & Education Reimbursement	10,000
Travel Expenses	1,000
Total, Operating	12,000
CONTRACTUAL SERVICES	
Software Maintenance/Licenses	160,000
IFAS	40,000
Consulting Services	
IT Support	400,000
Web Support	150,000
IFAS server support	40,000
UWP FY 2009	73,650
Total, Contractual Services	863,650
CAPITAL OUTLAY	
Equipment – Capital	200,000
Software – Capital	40,000
Total, Capital Outlay	240,000

Information Technology	
Funding source	UWP
Key	10-0715-70-00
Total, Expenses	2,207,498
REVENUE	
UWP Operating - FY2010	1,707,079
Match	426,770
UWP Contracts	58,920
Match	14,730
Total, Revenue	2,307,498

Information Technology Management - Consultant Services Detail:

PROPOSED SUBCONTRACTS	ESTIMATED AMOUNT	FUNDING SOURCE
Software Maintenance/License	\$206,500	UWP 2010 – Operating
IT Consulting Service Support	\$440,000	UWP 2010 – Operating
Web Services	\$150,000	UWP 2010 - Operating
TOTAL	\$796,500	

WATERSHED PLANNING

This program covers the agency's activities in the area of watershed planning: analyzing and making recommendations on proposed amendments to facility planning areas, providing technical assistance and project oversight to various USEPA and IEPA grant programs and participating in various stakeholder groups throughout northeastern Illinois.

Program Oversight: Management Staff

Volunteer Lake Monitoring Program (VLMP)

Project Manager: Holly Hudson

Team: Drennan



Page 47 of 70 FY10 Budget

Description: Coordinate Illinois EPA's VLMP for the seven county region, including over 100 volunteers at approximately 80 lakes.

Products and Key Dates:

Quarterly progress reports to Illinois EPA, data review and management (ongoing), technical assistance (ongoing), revised Training Manual print-ready copy (July 2009), audits of Tier 3 volunteers (July-August 2009), 2009 Secchi monitoring data entry (December 2009), volunteer training (May 2010), Lake Notes fact sheets (June 2010).

Maple Lake Phase 2 Rehabilitation and Protection Program

Project Manager: Holly Hudson

Team: Elberts, Wu

Description: Technical advisor to the Forest Preserve District of Cook County for an Illinois Clean Lakes Program Phase 2 rehabilitation and protection project at Maple Lake.

Products and Key Dates: Quarterly progress reports to FPD of Cook County (cc: Illinois EPA), near shore sediment removal plan (September 2009), aquatic plant community survey and mapping (fall 2009, spring 2010), nuisance aquatic plant management plan (January 2010), post-implementation water quality monitoring (beginning spring 2010).

Facilities Planning Area (FPA) Process

Project Manager: Dawn Thompson

Description: FPA is defined as "a centralized sewer service area to be considered for possible wastewater treatment facilities within a 20-year planning period." CMAP is the designated water-quality planning agency for the six-county region, with responsibility for reviewing wastewater permits and facility plans to ensure consistency with the federally approved Illinois Water Quality Management Plan. CMAP's Wastewater Committee conducts reviews of requested changes to the plan's current water-treatment boundaries and makes recommendations to the Illinois EPA, which maintains decision-making authority for amendments to the plan.

Products and Key Dates: Reviews as needed.

Fox and Des Plaines River Watershed Protection, Restoration, and Education (Phase 3)

Project Manager: Dawn Thompson

Team: Hudson, Elberts

Description: Serve as the grant administrator and technical advisor through a Clean Water Act Section 319 Nonpoint Source Pollution Control Program grant from Illinois EPA for three implementation projects within the Fox River watershed and one implementation project



Page 48 of 70

within the Des Plaines River watershed.

Products and Key Dates:

- Quarterly Progress Reports due to the Illinois EPA
- Draft Operation and Maintenance Plan April 1, 2010
- Project Sign Installation June 1, 2010
- Draft Project Report June 1, 2010

Fox River Watershed Restoration and Education (Phase 4)

Project Manager: Dawn Thompson

Team: Elberts, Hudson

Description: Serve as the grant administrator and technical advisor through a Clean Water Act Section 319 Nonpoint Source Pollution Control Program grant from Illinois EPA for four implementation projects within the Fox River watershed.

Products and Key Dates:

- Quarterly Progress Reports due to the Illinois EPA
- Draft Operation and Maintenance Plan February 1, 2010

ARRA Watershed Project Assistance

Project Manager: Jesse Elam

Description: Using funding from Illinois EPA under Clean Water Act Section 604(b), as authorized by the American Recovery and Reinvestment Act of 2009, CMAP is providing assistance for four watershed planning or monitoring projects in northeastern Illinois: (1) watershed planning in Hickory Creek, (2) watershed planning in the Lower DuPage watershed, (3) monitoring in the Fox River, conducted by the Fox River Study Group, and (4) monitoring on the Kishwaukee River, carried out by a consultant to CMAP. Almost all of the funding passes through to other organizations. CMAP's responsibilities include guiding plan development by advising the project teams, helping develop consultant scopes of work, attending stakeholder meetings, reviewing plan documents, and administering the grant.

Green Infrastructure for Clean Water Act

Project Manager: Hala Ahmed

Team: Elberts

Description: As a result of Public Act 096-0026, and in partnership with UIC and CNT, the goal of this project is to provide recommendations to IEPA for implementation of a statewide Green Infrastructure Plan for stormwater management. Staff will engage in the following activities:

• Review existing Green Infrastructure practices in the northeastern Illinois region



- Summarize Green Infrastructure regulations/recommendations from county stormwater ordinances
- Identify barriers to the implementation of Green Infrastructure practices in the NE IL region
- Based on the above, provide policy recommendations for statewide implementation of Green Infrastructure practices

Products and Key Dates:

- Monthly work statement to Principal Investigator.
- December 30, 2009: First draft report outlining 1 and 2 listed above.
- May 30, 2009: Second draft report including 3 and 4 listed above.
- October 30, 2009: Final report.

Watershed Planning - Budget

Watershed Planning					
Funding Source	Cook Co	IEPA -	IEPA	IEPA -	IEPA
Project	Maple Lake	Fox River III	Fox River IV	VLMP 2009	Watershed
					Plan
Key	70-8615-20-09	10-8674-20-09	10-9706-20-09	10-9704-31-09	10-9712-20-09
Personnel					
Salaries	25,586	22,750	22,750	35,335	12,698
Retirement & Social Security	6,209	5,794	5,794	8,575	3,082
Fringe Benefits	4,389	3,827	3,827	5,364	627
Total, Personnel	36,184	32,371	32,371	49,274	16,408
Employee Months	4.5	4.5	4.5	5.5	2
Indirect Charge	13,419	12,005	12,005	18,274	6,085
COMMODITIES					
Publications				25	
Office Supplies					
Total, Commodities	0	0	0	25	0
OPERATING					
Staff Assoc. Membership	100	50		150	
Postage/Postal Services	300	50		300	
Legal/Bid Notices					



Watershed Planning					
Funding Source	Cook Co	IEPA -	IEPA	IEPA -	IEPA
Project	Maple Lake	Fox River III	Fox River IV	VLMP 2009	Watershed Plan
Key	70-8615-20-09	10-8674-20-09	10-9706-20-09	10-9704-31-09	10-9712-20-09
Miscellaneous	200			2,000	
Meeting Expenses					
Conference Registrations	100	200		550	
Training & Education					
Reimbursement					
Travel Expenses	2,000	500		4,500	750
Total, Operating	2,700	800	0	7,500	750
CONTRACTUAL SERVICES					
Consulting Services					
Watershed Planning					160,000
Engineering support	10,000	8,000	12,000		
Total, Contractual Services	10,000	8,000	12,000	0	160,000
IN-KIND SERVICES					
IEPA, Fox River, Ph III		462,000			
IEPA, Fox River, Ph IV			764,740		
IEPA, Watershed Pl					50,000
Lake Michigan Academy					
Total, In-kind Services	0	462,000	764,740	0	50,000
PASS THROUGH GRANTS					
IEPA, Fox River, Ph III		638,000			
IEPA, Fox River, Ph IV			805,590		
IEPA, Watershed Pl					300,000
Lake Michigan Academy					
Total, Pass Through	0	638,000	805,590	0	300,000
TOTAL GRANT	62,304	1,153,176	1,626,706	75,073	533,242
REVENUE					
Cook Co. Maple Lake	62,304				
Fox River III		1,153,176			
Fox River IV		. , -	1,626,706		
IEPA - VLMP 2009				75,073	
IEPA - Watershed Pl				·	533,242



Watershed Planning					
Funding Source	Cook Co	IEPA -	IEPA	IEPA -	IEPA
Project	Maple Lake	Fox River III	Fox River IV	VLMP 2009	Watershed
					Plan
Key	70-8615-20-09	10-8674-20-09	10-9706-20-09	10-9704-31-09	10-9712-20-09
IEPA - Water Quality	0				
UIC - Green Infrastructure					
Lake Michigan Academy					
General Fund	-				
Total, Revenue	62,304	1,153,176	1,626,706	75,073	533,242

Watershed Planning					
Funding Source	IEPA	General Fund	UIC	USEPA	
Project	Water	Water	Green	Michigan	
	Quality	Quality	Infrastructure	Academy	
Key	10-9704-60-09	90-0000-70-09	70-0718-70-00	10-8695-30-09	TOTAL
Personnel					
Salaries	32,645		13,178	9,395	174,338
Retirement & Social Security	9,229		3,198	2,210	44,091
Fringe Benefits	4,326		3,324	841	26,527
Total, Personnel	46,200	0	19,701	12,445	244,955
Employee Months	7.2		2.75	1.5	32
Indirect Charge	17,134	-	7,306	4,615	90,843
COMMODITIES					
Publications	300				325
Office Supplies	300		2,000		2,300
Total, Commodities	600	0	2,000	0	2,625
OPERATING					
Staff Assoc. Membership	500				800
Postage/Postal Services	5,000				5,650
Legal/Bid Notices	5,000				5,000
Miscellaneous					2,200
Meeting Expenses	200				200
Conference Registrations	500				1,350



Watershed Planning					
Funding Source	IEPA	General Fund	UIC	USEPA	
Project	Water	Water	Green	Michigan	
•	Quality	Quality	Infrastructure	Academy	
Key	10-9704-60-09	90-0000-70-09	70-0718-70-00	10-8695-30-09	TOTAL
<u> </u>					
Training & Education					
Reimbursement	1,000				1,000
Travel Expenses					
	500		1,000		9,250
Total, Operating	12,700	0	1,000	0	25,450
CONTRACTUAL					
SERVICES					
Consulting Services					
Watershed Planning					160,000
Engineering support		10,000			40,000
Total, Contractual Services	0	10,000	0	0	200,000
IN-KIND SERVICES					
IEPA, Fox River, Ph III					462,000
IEPA, Fox River, Ph IV					764,740
IEPA, Watershed Pl					50,000
Lake Michigan Academy				20,000	20,000
Total, In-kind Services	0	0	0	20,000	1,296,740
PASS THROUGH					
GRANTS					
IEPA, Fox River, Ph III					638,000
IEPA, Fox River, Ph IV					805,590
IEPA, Watershed Pl					300,000
Lake Michigan Academy				55,000	55,000
Total, Pass Through	0	0	0	55,000	1,798,590
TOTAL GRANT	76,634	10,000	30,007	92,061	3,659,203
REVENUE					
Cook Co. Maple Lake					62,304
Fox River III					1,153,176
Fox River IV					1,626,706
IEPA - VLMP 2009					75,073
IEPA - Watershed Pl					533,242



Watershed Planning					
Funding Source	IEPA	General Fund	UIC	USEPA	
Project	Water	Water	Green	Michigan	
	Quality	Quality	Infrastructure	Academy	
Key	10-9704-60-09	90-0000-70-09	70-0718-70-00	10-8695-30-09	TOTAL
IEPA - Water Quality	76,634				76,634
UIC - Green Infrastructure			30,007		30,007
Lake Michigan Academy				92,061	92,061
General Fund		10,000			10,000
Total, Revenue	76,634	10,000	30,007	92,061	3,659,203

Watershed Planning - Consultant Services Detail:

PROPOSED SUBCONTRACTS	ESTIMATED AMOUNT	FUNDING SOURCE
Engineering Support	\$40,000	Various Grants
Watershed Planning	\$160,000	IEPA – Watershed Plans
TOTAL	\$200,000	

Indirect Cost Budget

The overhead provides the administrative support for CMAP. The costs are distributed to the projects based on a percentage of direct personnel costs. The projected indirect cost for FY 2008 is 37.26% and for FY 2010 is 36.29%.

Finance and Administration	
Funding Source	Overhead
Key	01-0000-00-00
PERSONNEL	
Salaries	891,531
Retirement & Social Security	229,692
Fringe Benefits	124,628
Interns	35,000
Total, Personnel	1,280,851
Employee Months	180.0



Finance and Administration	
Funding Source	Overhead
Key	01-0000-00-00
COMMODITIES	
General Supplies	500
Publications	500
Office Supplies	20,000
Copy Room Supplies	16,000
Total, Commodities	37,000
OPERATING EXPENSES	
Workers' Compensation Insurance	30,000
Unemployment Compensation	15,000
Staff Assoc. Membership	1,000
Postage/Postal Services	25,000
Storage	8,000
Miscellaneous	10,000
Meeting Expenses*	7,500
Recruitment Expenses	1,000
General Insurance	30,000
Legal Services	10,000
Printing Services	10,000
Bank Service Fees	2,000
Conference Registrations	1,000
Training & Education Reimbursement	3,000
Travel Expenses	5,000
Total, Operating Expenses	158,500
OCCUPANCY EXPENSES	
Office Maintenance	20,000
Rent	1,104,000
Telecommunications	100,000
Utilities	60,000
Total, Occupancy Expenses	1,284,000
CONTRACTIAL CERVICES	
CONTRACTUAL SERVICES Audit Services	40,000
	40,000
Office Equipment Leases	8,000
Software Maintenance/Licenses	12,000
Fiscal Mgt. Maintenance/Licenses	40,000
Office Equipment Maintenance	55,000



Page 55 of 70 FY10 Budget

Finance and Administration	
Funding Source	Overhead
Key	01-0000-00-00
Total, Contractual Services	155,000
Total, Expenses	2,915,351
Overhead Charged to Programs	2,915,351

APPENDIX: Category and Line Item Definitions

OBJECT CODE CATEGORIES

5000 SERIES – PERSONNEL OBJECT CODES

Personnel expenses for salaries and wages provided for all persons employed by CMAP are included in this category. The personnel services accounts can be used only for employees of CMAP and must be reported on payroll time documents. Leave hours taken such as vacation, sick, personal days, parental and family & medical leaves will be included in this series. These object codes cannot be used on payment vouchers or purchase orders.

Fees and expenses for personal services rendered CMAP by non-employees should not be charged to the 5000 object codes, but to the appropriate "5400 – Contractual Services" object code. Services rendered by CMAP employees <u>must be charged</u> to a 5000 object code.

5001	REGULAR SALARIES
5002	TEMPORARY SALARIES
5003	CAR ALLOWANCE
5004	ICMA – ER CONTRIBUTION
5005	BONUS
5006	HOLIDAY LEAVE
5007	SICK LEAVE
5008	VACATION LEAVE
5009	JURY DUTY
5010	PERSONAL DAY
5011	FAMILY & MEDICAL LEAVE
5012	PARENTAL LEAVE

5001 – Regular Salaries – includes expenditures to all permanent CMAP employees paid on a bi-weekly basis for the entire budget year. This includes both full time and permanent part time employees.

5002 – Temporary Salaries – includes expenditures for all non-permanent employees paid on a bi-weekly basis during the budget year. This includes all interns and staff hired on a temporary basis with a set termination date.

5003 – Car Allowance – includes payments authorized by the CMAP Board for the Executive Director to receive a monthly stipend for use of his/her own vehicle.

5004 – ICMA – ER Contribution – includes CMAP Board authorized contribution for the Executive Director to his/her deferred compensation plan account.



5005 – Bonus – includes payments made to CMAP employees for one-time payments in excess of their normal annual salary amount.

5006 – Holiday Leave – includes payments to personnel for approved holidays. A formal holiday schedule is adopted prior to the beginning of each year designating the annual holidays to be paid from this object code.

5007 – Sick Leave – includes payments to personnel for approved use of sick leave hours accumulated. Employees earn sick leave hours each pay period based on longevity which may be used when the employee is sick with approval of their supervisor.

5008 – Vacation Leave – includes payments to personnel for approved use of vacation hours accumulated. Employees earn vacation hours each pay period based on longevity which may be used during the year with prior approval of their supervisor.

5009 – Jury Duty – includes payments to personnel for time spent serving jury duty

5010 – Personal Day – includes payments to personnel for approved use of personal hours awarded. Employees are given three personal days a year for use whenever the employees want, with prior approval of their supervisor. These hours do not rollover from year to year and are prorated based on the employees hire date during their first year of employment. Human Resources will determine the number of hours an employee will be able to use.

5011 – Family & Medical Leave – includes payments made to personnel for approved use of family and medical leave time in accordance with the Personnel Policy. Employees must meet certain established criteria to be able to use this object code.

5013 – Parental Leave – includes payment made to personnel for approved use of parental leave time as detailed in the Employee Personnel Handbook. Employees must meet certain established criteria to be eligible to use this object code.

5100 SERIES – FRINGE BENEFIT OBJECT CODES

Fringe benefit expenses provided by CMAP are included in this category. Employee benefits include employer contributions to FICA/Medicare, retirement systems (IMRF, SERS), insurance and other similar benefits. These object codes are used for payments generated through both the payroll process and on payment vouchers.

5101	MEDICARE – ER CONTRIBUTION
5102	FICA – ER CONTRIBUTION
5103	IMRF – ER CONTRIBUTION
5104	ICMA – ER CONTRIBUTION



5105	SERS – ER CONTRIBUTION
5106	LIFE INSURANCE – ER CONTRIBUTION
5107	MEDICAL/DENTAL/VISION – ER CONTRIBUTION
5108	OTHER BENEFITS – ER CONTRIBUTION

5101 – Medicare – ER Contribution – includes all payments made to the IRS by CMAP for the employer share of Medicare taxes related to payroll costs paid. Employee share of these taxes are charged to object code 2105.

5102 – FICA – ER Contribution – includes all payments made to the IRS by CMAP for the employer share of FICA taxes related to payroll costs paid. Employee share of these taxes are charged to object code 2104.

5103 – IMRF – ER Contribution – includes all payments made to the Illinois Municipal Retirement System Fund (IMRF) for the employer share of pension costs. These payments are a percentage of salary costs for all regular employees covered under the IMRF pension plan. Employee contributions to IMRF are charged to object code 2201.

5104 – ICMA – ER Contribution – includes payments made to the ICMA Retirement Corporation for the employer share of costs related to the Executive Director's employment contract. Employee ICMA contributions are charged to object code 2203.

5105 – SERS – ER Contribution – includes all payments made to the State Employee Retirement System Fund (SERS) for the employer share of pension costs. These payments are a percentage of salary costs for all regular employees covered under the SERS pension plan. New employees are not eligible for inclusion under the SERS pension plan but are covered under the IMRF pension plan. Employee contributions to SERS are charged to object code 2202.

5106 – Life Insurance – ER Contribution – includes the employer share of life insurance benefits paid for all regular employees. Additional life insurance costs paid for by the employee are charged to object code 2302.

5107 – Medical/Dental/Vision – ER Contribution – includes the employer share of medical, dental and vision insurance benefits paid for all regular employees. Employee share of insurance costs are charged to object code 2303.

5108 – Other Benefits – ER Contribution – includes any other miscellaneous employer paid costs related to employee benefits provided. An example of this type of costs would be administrative fees paid to the financial services company that monitors the ICMA accounts or the firm that process the employee flexible spending accounts

<u>5200 SERIES – COMMODITIES OBJECT CODES</u>

Commodities are supplies, materials and articles which are consumed during their use or are materially altered when used. These items have a unit cost under \$3,000.00, a limited life and are not subject to



depreciation. Commodities are materials and supplies purchased by CMAP for use by CMAP employees. Do not charge commodity object codes for materials and supplies used by a vendor in the performance of his/her services. Such items should be charged to appropriate "5300 – Professional Services" object code.

Commodity object codes must be charged with any freight or delivery charges incidental to delivering these items to CMAP. Note that some items such as chairs, equipment, computers, etc., may be either commodities or capital items depending on their unit values.

5201	GENERAL SUPPLIES
5202	PUBLICATIONS
5203	SOFTWARE – SMALL VALUE
5204	EQUIPMENT – SMALL VALUE
5205	DATA ACQUISITION
5206	OFFICE SUPPLIES
5207	COPY ROOM SUPPLIES
5208	FURNITURE – SMALL VALUE

5201 – General Supplies – includes supplies used in the break room and at various coffee stations throughout the CMAP office. This includes coffee, tea, soda, sugar/sugar substitutes, paper supplies, and cleaning supplies.

5202 – Publications – includes the costs of books, subscriptions, journals, newspapers, etc.

5203 – Software – Small Value – purchase of computer software that has a unit cost of under \$3,000 in value. Items with a unit cost in excess of \$3,000 should be purchased from a Capital object code of 5602 - Software. These purchases will need approval of IT personnel to assure that it is compatible with CMAP equipment.

5204 – Equipment – Small Value – includes office machines, furnishings and equipment with a unit cost under \$3,000; such as, adding machines, printers, calculators, computers, etc. Items with a unit value in excess of \$3,000 should be purchased from the proper Capital object code, either 5601 – Equipment.

5205 – Data Acquisition – this object code is used for the acquisition of data sets used by CMAP staff in the completion of the work.

5206 – Office Supplies – includes supplies and materials necessary for the general operation of the CMAP office; such as, pens, pencils, folders, files, adding machine paper and ribbons. These would be items ordered by the Administrative Assistance from the office supply catalogs. Does not include purchase of paper.

5207 – Copy Room Supplies – includes the purchase of paper, toner, ink used in the operations of the copy room and the related copy machines.



5208 – Furniture – Small Value – includes the purchase of any office furniture or office furnishings with a unit cost under \$3,000; such as file cabinets, desks, chairs, etc. Items with a unit value in excess of \$3,000 should be purchased for the proper Capital object code, 5601 – Furniture.

.

5300 SERIES – PROFESSIONAL SERVICES OBJECT CODES

Contractual services are expenditures for <u>services</u> performed by non-employees which are required by a division or the board in the execution of its assigned function. Contractual services are further broken down into three sections: Professional Services; General Operating; and Rent/Utilities. These are described below in detail

Professional services are expenditures for services performed by non-employees which are required by CMAP to carry out its function. Many of the services paid for using these object codes were formally paid under the heading "Subcontracts". Included under this category of object codes will be consulting contracts, professional services, Council of Mayors contracts, audit services, etc. Office equipment leases and maintenance are included in this category. Delivery, installation and removal charges involved in the rental or lease of an item are charged to the lease object code.

Office Equipment Maintenance object code refers to those contractual services which tend to preserve or restore the original value of real or personal property, but which do not increase the original value. This includes any parts or materials used by the vendor in the course of the repair or maintenance activity. However, if these parts or materials are purchased separately by CMAP, they should be charged to the proper commodities account.

5301	Audit Services
5302	Office Equipment Leases
5303	Software Maintenance/Licenses
5304	Fiscal Management Maintenance/Licenses
5305	Council of Mayors
5306	Professional Services
5307	Consulting Services
5308	IEPA Pass Thru Services
5309	Office Equipment Maintenance
5310	Web-based Software Licenses

5301 – Audit Services – includes charges for the performance of the annual CMAP audit.



5302 – Office Equipment Leases – includes the rental of office and data processing equipment used in the CMAP offices.

5303 – Software Maintenance/Licenses – includes payments for software maintenance and the purchase of licenses for software used by CMAP. Licenses and annual renewals for Web-based software will be paid from object code 5310.

5304 – Fiscal Management Maintenance/Licenses – includes payments for the maintenance and licenses related to the use of the fiscal management software used by CMAP.

5305 – Council of Mayors – includes payments made to the various Counties and Councils of Mayors for agreements under the Unified Work Program (UWP) Contract Grant. This is for the federal share of both the 50/50 federal/local split and the 80/20 federal/local split agreements. The local share will be reported as in-kind costs using object code 5701 – In-Kind expenses.

5306 – Professional Services – this object code will be used for contracts with various vendors who provide professional services to CMAP in the completion of grant work. Examples would be contracts with the universities to collect and analyze data, vendors doing survey work, data development, etc. This will also be used for contract services which do not meet the definition of any other Professional Services object code description, such as an honorarium paid to a speaker at a conference or training session.

5307 – Consulting Services – this object code will be used for contracts entered into with vendors to provide consulting services to CMAP staff.

5308 – IEPA Pass Thru Services – this object code will be used for contracts entered into with units of local government or vendors as part of IEPA grant work to be completed. Amounts to be paid by CMAP and reimbursed by the grant will be charged to this line item. Matching amounts incurred by the contractor and to be reported to the granting agency will be charged to 5701 – In-Kind Expenses.

5309 – Office Equipment Maintenance – includes service charges associated with the repair and maintenance of office equipment and machinery used by CMAP.

5310 – Web-based Software Licenses – this object code is used for the purchases and renewal of licenses of web-based software used by CMAP staff. Software purchases from a vendor that is not Web-based will be paid from object code 5303.

5400 SERIES- GENERAL OPERATING OBJECT CODES

General operating expenses include payments for services provided to CMAP in the normal operations of a business. These include postage, meeting expenses, memberships, conferences, etc. Employee travel reimbursements are also under this category of expenditure including both in-region and out-of-region travel and related training expenses. These object codes are not to be used for the purchase of tangible items. Direct purchases of tangible items should be charged to the proper commodity or capital object code.



5401	Workers' Compensation Insurance
5402	Unemployment Compensation
5403	Staff Association Memberships
5404	CMAP Association Memberships
5405	Postage/Postal Services
5406	Storage
5407	Moving Expenses
5408	Legal/Bid Notices
5409	Miscellaneous
5410	Meeting Expenses
5411	Recruitment Expenses
5412	General Insurance
5413	Legal Services
5414	Printing Services
5415	Employment Agency Fees
5416	Bank Service Fees
5417	Conference Registrations
5418	Training and Education Reimbursement
5419	Travel Expenses
5420	Refunds

5401 – Workers' Compensation Insurance – this object code is for premiums and/or related workers' compensation expenses. Use of this object code is determined by the Finance and Human Resources staff.

5402 – Unemployment Compensation – this object code is for premiums and/or claims for the payment of unemployment related costs as billed by the State of Illinois. Use of this object code is determined by the Finance and Human Resources staff.

5403 – Staff Association Memberships – includes payments for dues and memberships to professional organizations by individual CMAP staff members. This is limited to a maximum of \$250 per year at the discretion of the employee's deputy executive director. The employee will be reimbursed for the cost incurred.

5404 – CMAP Association Memberships – includes the payment of dues and memberships to professional organizations for the agency, these are not individual memberships.

5405 – Postage/Postal Services – includes stamps, stamped envelopes, stamped postal cards, postage meter settings, postal permit deposits, and charges for couriers such as FedEx, UPS, etc.

5406 – Storage – includes payment of monthly fees for the use of off-site facilities for the storage of CMAP materials and documents.



- 5407 Moving Expenses includes the payment of fees incurred for the moving of CMAP materials and equipment from one location to another. These would be relocation costs not the costs of moving documents in storage back to the CMAP office.
- 5408 Legal/Bid Notices include costs related to the posting of required legal and/or bid notices.
- 5409 Miscellaneous this object code will be used for various operating costs incurred that do not meet the definition of any other operating cost object code. This object code should be rarely used as most expenditures should be covered by other object codes.
- 5410 Meeting Expenses this object code will be used for expenses incurred to conduct various meeting held by CMAP.
- 5411 Recruitment Expenses includes the costs related to the recruitment of CMAP staff; such as, posting of employment ads, job fair costs, etc. This object code will only be used by Human Resources staff.
- 5412 General Insurance this object code is for premiums and/or related liability insurance expenses paid by CMAP.
- 5413 Legal Services includes payments to attorneys or law firms for legal services rendered to CMAP.
- 5414 Printing Services includes printing services, microfilm services, photographic services and survey maps prepared by non-employees.
- 5415 Employment Agency Fees this object code would be used for fees paid to an employment agency for temporary staff used by CMAP. This object code will be used at the discretion of the Deputy Director of Finance and Administration.
- 5416 Bank Service Fees this object code will be used to record service fees paid related to CMAP's checking accounts and merchant service fees charged by credit card companies for the collection of payments made to CMAP.
- 5417 Conference Registrations this object code will be used for the payment of registration fees for attendance at conferences by CMAP staff and board members.
- 5418 Training and Education Reimbursement this includes payments made to employees for tuition reimbursement or non-credit classes taken at the direction of their deputy director. Related covered expenses such as books and/or fees would also be paid from this object code.
- 5419 Travel Expenses includes all expenses related to both in and out of region travel by CMAP staff and board members; such as, hotel, mileage, car rental, per diem, gas, tolls, parking, etc. Amounts requested for reimbursement must be in compliance with the CMAP travel policy.
- 5420 Refunds includes refunds or forfeits paid by CMAP, an example would be the return of disallowed costs previously reimbursed by a grant.



5500 SERIES – RENT/OFFICE MAINTENANCE OBJECT CODES

Rent/office maintenance expenses include payment of utility costs, office lease, telephone charges, monthly parking fees related to the leases and office maintenance provided by the building operations. This would include all costs paid by CMAP to occupy the physical office space.

5501	Office Maintenance
5502	Rent
5503	Abated Rent
5504	Telecommunications
5505	Utilities
5506	Sears Tower Parking

5501 – Office Maintenance – includes all office maintenance costs billed to CMAP by the landlord. This would include replacement of light bulbs, repair work completed, employee access cards, office construction/remodeling performed by the landlord, etc.

5502 – Rent – includes the monthly rental fee for the office space occupied in the Sears Tower.

5503 – Abated Rent – this object code is used to record the abated rent due to the free months given to CMAP when the initial lease was signed. This object code will only be used by Finance staff.

5504 – Telecommunications – includes all payments made to vendors for telecommunication monthly charges; such as payments made to Version, A T & T, etc.

5505 – Utilities – includes all payments made to vendors for the various utility costs; such as, electricity, heat, water, etc.

5507 – Sears Tower Parking – includes payments made to the landlord for a parking space in the Sears Tower garage for the Executive Director included as part of the lease agreement.

5600 SERIES – CAPITAL OBJECT CODES

Capital expenses include payments for the acquisition, replacement or substantial increase in value of assets which are not expendable in first use, with a life expectancy exceeding one year, subject to depreciation and with a unit cost greater than \$3,000.00. Capital object codes should be charged with any freight or delivery costs incidental to delivering these items to CMAP.

Supplies and materials used in the normal day to day operation of machines and equipment should be charged to the proper commodities account. Contractual services or commodities used in the repair and maintenance of real or personal property are not capital items. Repair and maintenance only restores the item to its original state or operating condition and is not, therefore, a capital item.

5601 Equipment – Capital



5602	Software – Capital
5603	Furniture – Capital

5601 – Equipment – Capital – includes the purchase of any office and/or data processing equipment with a unit value larger than \$3,000. Items with a unit value of less than \$3,000 should be charged to the appropriate Commodity object code 5204 Equipment – Small Value.

5602 – Software – Capital – includes the purchase of any software with a unit value greater than \$3,000; purchase must be approved by IT staff. Items with a unit value of under \$3,000 would be made from object code 5203 – Software – Small Value.

5603 – Furniture – Capital – includes the purchase of furniture and furnishings with a unit value larger than \$3,000; such as chairs, tables, desks, file cabinets, etc. Items with a unit value under \$3,000 would be made from object code 5208 – Furniture – Small Value

5700 SERIES – IN-KIND SERVICES OBJECT CODES

In-Kind expenses include the reporting of expenditures made by various agencies as a part of a contractual or grant agreement entered into with CMAP. These do not represent actual cash outlays on the part of CMAP but are tracked for reporting to state or federal agencies by CMAP.

5701 In-Kind Expenses

5701 – In-Kind Expenses – includes match amounts incurred by various contractors with CMAP. This is used to report in-kind costs required of the contractor by the grants. In-Kind Expenses will be offset by an entry to 4701 – In-Kind Service Revenues by Finance staff. Both of these object codes will be used by Finance staff only.

5900 SERIES – NON-OPERATING EXPENSE OBJECT CODES

Non-operating expenses include financial costs of doing business such as interest expense, depreciation, loss of the disposal of assets, amortization, etc. These object codes will be used by the Finance and Administration Division only.

5901	Interest Expense
5902	Depreciation – Equipment
5903	Depreciation – Software
5904	Depreciation – Furniture
5905	Bad Debt Expense
5906	Loss on Disposal of Assets
5907	Amortization



- 5901 Interest Expense includes interest payments made by CMAP on any loans taken during the fiscal year. This object code is only used by Finance staff.
- 5902 Depreciation Equipment used to record the annual depreciation expense on all CMAP capitalized equipment. This object code is only used by Finance staff.
- 5903 Depreciation Software used to record the annual depreciation expense on all CMAP capitalized software. This object code is only used by Finance staff.
- 5904 Depreciation Furniture used to record the annual depreciation expense on all CMAP capitalized furniture, included donated furniture. This object code is only used by Finance staff.
- 5905 Bad Debt Expense used to record bad debt expense for any accounts receivable written off as uncollectible during the fiscal year. This object code is only used by Finance staff.
- 5906 Loss on Disposal of Assets this object code would be used to report any loss incurred on the disposal of any fixed asset. This object code is only used by Finance staff.
- 5907 Amortization this object code is used to record the amortization of the abated rent costs over the life of the lease. This object code is only used by Finance staff.

